### Tau reconstruction at CMS with a focus on high $p_T$ taus

S. Bhattacharya<sup>1\*</sup> on behalf of The CMS Collaboration

1 Tata Institute of Fundamental Research, Mumbai \* soham.bhattacharya@cern.ch

November 22, 2018



Proceedings for the 15th International Workshop on Tau Lepton Physics, Amsterdam, The Netherlands, 24-28 September 2018 scipost.org/SciPostPhysProc.Tau2018

#### 1 Abstract

We present the algorithm and performance of tau reconstruction at the CMS experiment, while highlighting a dedicated reconstruction algorithm that uses calorimeter hits instead of tracks to reconstruct taus with high transverse momentum. Describing the standard Hadrons-Plus-Strips (HPS) algorithm and its dependence on track reconstruction and shower modelling, we present the calorimetric tau (calo-tau) reconstruction that uses minimal track information for high  $p_T$  taus. The pros and cons of these algorithms are discussed along with their performance and potential uses. It is found that the calo-tau algorithm outperforms the HPS algorithm in the high efficiency region. This study is work in progress, and is an attempt to tune the reconstruction for high  $p_T$  taus. The calo-tau algorithm is not yet an official tau reconstruction algorithm for CMS.

**Contents** 

16	1	Introduction	2
		The Hadrons-Plus-Strips (HPS) algorithm	2
18		2.1 $\tau_h^{\text{HPS}}$ vs. QCD jet discrimination: Isolation-sum	3
19		2.2 $\tau_h^{\text{HPS}}$ vs. QCD jet discrimination: MVA	ć
20	3	The calorimetric tau (calo-tau) algorithm	4
21		3.1 $\tau_h^{\rm calo}$ vs. QCD jet discrimination: Isolation-sum	4
		$3.2  \tau_h^{\text{calo}} \text{ vs. QCD jet discrimination: MVA}$	5
23	4	Comparison between $\tau_h^{\rm calo}$ and $\tau_h^{\rm HPS}$ performances	7
24	5	Conclusion	7
25	References		

27

Decay mode (DM)	Resonance (mass in GeV)	B [%]
Leptonic decays		
$\tau^- \to e^- \bar{\nu}_e \nu_\tau$		17.4
$\tau^- \to \mu^- \bar{\nu}_\mu \nu_\tau$		17.8
Total		35.2
Hadronic decays		
$\tau^- \rightarrow h^- \nu_{\tau}$		11.5
$ au^-  o h^- \pi^0  u_ au$	$\rho (0.77)$	25.9
$\tau^- \rightarrow h^- \pi^0 \pi^0 \nu_{\tau}$	$a_1 (1.26)$	9.5
$ au^-  ightarrow h^- h^+ h^-  u_ au$	$a_1 (1.26)$	9.8
$\tau^- \rightarrow h^- h^+ h^- \pi^0 \nu_{\tau}$		4.8
Others		3.3
Total		64.8

Table 1: Decay modes of the  $\tau$  lepton and their branching fractions [1].

#### 28 Introduction

54

55

56

57

Searches involving high momenentum  $\tau$  leptons have gained prominence in proton-proton collision at the LHC, in particular in the context of Beyond Standard Model physics (like 30 heavy resonances decaying to taus). Hence it is important to study  $\tau$  reconstruction 31 techniques that are more optimized for such high momenta where the standard algorithms 32 may not be as efficient. The  $\tau$  lepton decays to hadrons with a branching ratio of  $\sim 65\%$ , as 33 seen in Table 1. The CMS (Compact Muon Solenoid) experiment uses the Hadrons-Plus-Strips (HPS) algorithm to reconstruct these hadronic decay modes. The HPS algorithm relies heavily on track reconstruction. A boosted three-prong  $\tau_h$  (hadronically decaying  $\tau$ 36 lepton) may not have all its tracks well resolved, and may appear as a two-pronged object, 37 and hence will not be treated as a  $\tau_h$  candidate by the algorithm. A tau-reconstruction 38 algorithm that relies primarily on calorimeter deposits only, is expected to be free of these 39 issues, and can be useful at very high  $p_T$  ( $\sim$  TeV). Moreover, a calorimeter based tau reconstruction algorithm is more robust against possible mismodellings in Monte-Carlo simulations, and can serve as a cross-check of whether potential high  $p_T \tau_h$  signals are lost 42 in data. In this context, we will first describe the HPS algorithm in Section 2, followed 43 by a calorimeter based algorithm in Section 3. Finally, a comparison between the two algorithms is presented in Section 4.

# <sup>46</sup> The Hadrons-Plus-Strips (HPS) algorithm

- The Hadrons-Plus-Strips (HPS) algorithm is the default algorithm used for  $\tau_h$  reconstruction at the CMS experiment. The basic steps of the algorithm are as follows [1]:
- The HPS algorithm is seeded by anti-k<sub>T</sub> jets with a distance parameter of 0.4 (AK4 jets).
  - The electron and photon constituents in the jet are clustered into "strips" which try to capture the neutral pion decay.
  - The strip size was fixed  $(\Delta \eta \times \Delta \phi = 0.05 \times 0.2)$  in Run-1 (Figure 1, left), and is dynamic ( $p_T$  dependent) for Run-2.
    - The algorithm forms the following  $\tau_h$  candidates (corresponding to the  $\tau_h$  decay modes shown in (Table 1)). The correlation between generated and reconstructed  $\tau_h$  decay modes is shown in Figure 1 (right).

59

60

61

70

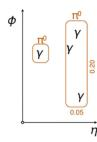
71

72

75

76

77



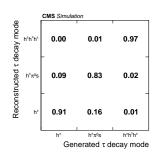


Figure 1: Left: A diagram showing the strip shape and size (Run-1) in the  $\eta \times \phi$  plane. Right: Correlation between generated and reconstructed  $\tau_h$  decay modes for  $\tau_h$  decays in  $Z/\gamma^* \to \tau\tau$  events (Run-1) [2].

 $h^{\pm}$ : A single charged hadron candidate without any strips.

 $-h^{\pm}\pi^{0}$ : Combination of one charged hadron and one strip.

 $-h^{\pm}\pi^{0}\pi^{0}$ : Combination of one charged hadron and two strips.

 $-h^{\pm}h^{\pm}h^{\pm}$ : Combination of three charged hadrons without any strips.

# $_{62}$ $\tau_h^{ ext{HPS}}$ vs. QCD jet discrimination: Isolation-sum

QCD jets are expected to have higher activity (tracks, calorimeter deposits) in an annular region around the signal cone compared to  $\tau_h$  jets in which most of the energy is carried by the charged hadron and the electrons/photons in the signal cone. So one can define an isolation region (cone) around the  $\tau_h$  axis and place a cut on the energy deposit in that region to discriminate against QCD jets. An isolation cone size of  $\Delta R = 0.5$  around the  $\tau_h$  axis is considered. A smaller cone size (0.3) is also used for busier environments like  $t\bar{t}$  events. Then the isolation of a  $\tau_h$  candidate is computed as [1]:

$$I_{\tau} = \sum_{d_z < 0.2 \text{ cm}} p_T^{\text{charged}} + \max \left( 0, \sum p_T^{e/\gamma} - \Delta \beta \sum_{d_z > 0.2 \text{ cm}} p_T^{\text{charged}} \right)$$
(1)

In the above equation,  $p_T^{\rm charged}$  and  $p_T^{e/\gamma}$  are the transverse momenta of charged hadrons and electrons/photons, respectively. In the first summation, charged hadrons with  $d_z$  (longitudinal impact parameter with respect to the primary vertex) greater than 0.2 cm are excluded to reduce tracks from pileup. Charged hadrons and electrons/photons that are part of the  $\tau_h$  candidate are excluded from the sum. The  $\Delta\beta$  term takes care of the contribution from pileup to the photon isolation. The value of  $\Delta\beta$  is 0.2 (0.46) for Run-2 (Run-1). Here only the charged hadrons coming from pileup ( $d_z > 0.2$  cm) are used. In addition to this, a cut on the  $p_T$ -sum of the  $e/\gamma$  that are out of the signal cone but in the strips, helps to reduce the misidentification probability [1].

$$p_T^{\text{strip, outer}} = \sum_{\Delta R > R_{\text{sig}}} p_T^{e/\gamma} < 0.1 \ p_T^{\tau_h}$$

$$R_{\text{sig}} = \frac{3.0 \text{ GeV}}{p_T^{\tau_h} \text{ [GeV]}}, \qquad R_{\text{sig}} \in [0.05, 0.1]$$
(2)

 $au_h^{ ext{HPS}}$  vs. QCD jet discrimination: MVA

A BDT (Boosted Decision Tree) is also trained to discriminate  $\tau_h$  jets from QCD jets.

181 Its relative performance w.r.t. the isolation-based discrimination is shown in Figure 2.

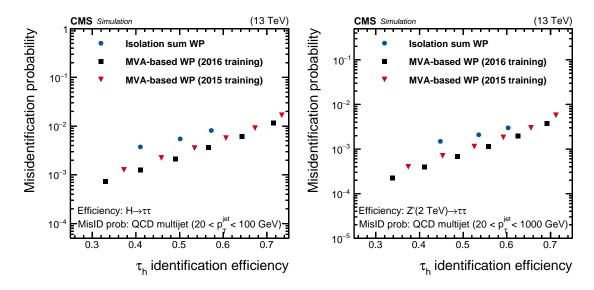


Figure 2: jet  $\to \tau_h$  misidentification probability versus the  $\tau_h$  identification efficiency for the different isolation-based and MVA-based HPS-tau working points. The result in  $H \to \tau \tau$  events is shown on the left, and that in  $Z'(2 \text{ TeV}) \to \tau \tau$  events, on the right [1].

The MVA-based discriminator outperforms the isolation-based one at both low  $(H \to \tau\tau)$  events) and high  $(Z'(2 \text{ TeV}) \to \tau\tau)$  events) transverse momenta. The efficiencies and misidentification probabilities of the different MVA-based working points as a function of  $p_T$  are shown in Figure 3.

## The calorimetric tau (calo-tau) algorithm

93

94

95

96

99

100

101

In the previous section we saw that that HPS algorithm relies heavily on track resolution, track momentum measurement, and electron, photon, and charged hadron reconstruction. The calo-tau reconstruction algorithm's robustness lies in its simplicity. The algorithm has been constructed in way such that its dependence on track momentum measurement in minimized, and unlike the HPS-tau algorithm, electron/photon/charged hadron reconstruction plays no role here. The main steps are as follows.

- Seed the algorithm with a calorimeter jet (calo-jet) reconstructed with the anti-k<sub>T</sub> algorithm with a distance parameter of 0.4 (AK4 calo-jet).
- The existence of a track with the following condition is required to select the jet as a  $\tau$  candidate. Note that the  $p_T$  measurement of this track does not play a significant role. The track ( $p_T > 0.5 \text{ GeV}$ ) must be within a cone of  $\Delta R < 0.1$  around the jet axis. The track's transverse impact parameter ( $d_0$ ) must be < 0.1 cm.
- Set the 4-momentum of the calo-tau to that of the calo-jet. Note that the track  $p_T$  measurement does not play any role here either.

# $\tau_h^{\rm calo}$ vs. QCD jet discrimination: Isolation-sum

Similar to HPS-taus, we define the following isolation-sum.

$$I_{\mathrm{iso},\rho}^{\mathrm{comb}} = H_T^{\mathrm{iso-trk}} + \max(0, E_T^{\mathrm{iso-ECAL}} - \rho A_{\mathrm{eff}})$$
 (3)

103

104

105

106

107

108

109

110

111

112

113

114

117

118

119

122

123

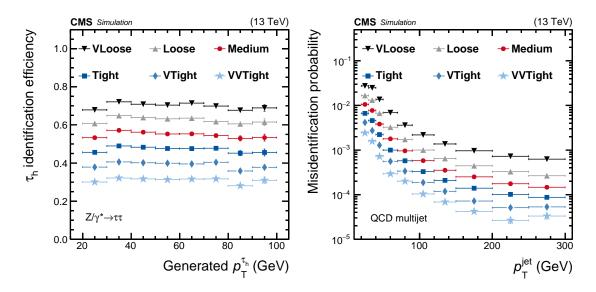


Figure 3: Left:  $\tau_h$  identification efficiency vs generated  $\tau_h p_T$  in  $Z/\gamma^* \to \tau\tau$  events for the MVA-based HPS-tau working points [1]. Right: Probability of a jet being misidentified as a  $\tau_h$  in QCD multijet events for the same working points [1].

- $H_T^{\text{iso-trk}}$ : Scalar sum of the  $p_T$  of tracks in the annular region  $0.07 < \Delta R < 0.5$  (w.r.t. the leading signal track) if their longitudinal impact parameter satisfies  $\Delta d_z < 1$  cm w.r.t. the leading signal track (to reduce contribution from pileup).
- $E_T^{\text{iso-ECAL}}$ : Sum of ECAL (electromagnetic calorimeter) deposits with transverse energy  $E_T > 0.5$  GeV within an the annular region  $0.15 < \Delta R < 0.5$  w.r.t. the leading signal track.
- $\rho$  is the energy density in the event, and is defined as the median of the calo-jet energies divided by their respective jet-areas.
- $A_{\text{eff}}$  is an effective area whose value (0.2) is chosen such that the efficiency is independent of pileup.
- The product  $\rho A_{\text{eff}}$  is the contribution from pileup to the ECAL energy deposits.

The performance of the different working points of the isolation-based discriminant (as a function of  $p_T$  and pileup conditions) in  $Z'(2 \text{ TeV}) \to \tau \tau$  events is shown in Figure 4. Both the efficiency and misidentification probability are flat across a wide range of  $p_T$ . The effect of pileup has also been minimized, as can be seen from flatness of the efficiency and misidentification probability across the number of vertices.

#### $\tau_h^{\rm calo}$ vs. QCD jet discrimination: MVA

A BDT has also been trained to discriminate between genuine  $\tau_h$  and QCD jets. The most discriminating variables used for the training are:

- $n_{\text{sig-trk}}$ : Number of signal tracks. Tracks within  $\Delta R < 0.07$  w.r.t. the leading signal track.
- $n_{\rm iso-trk}$ : Number of isolation tracks.

  Tracks in the annular region  $0.07 < \Delta R < 0.5$  w.r.t. the leading signal track.

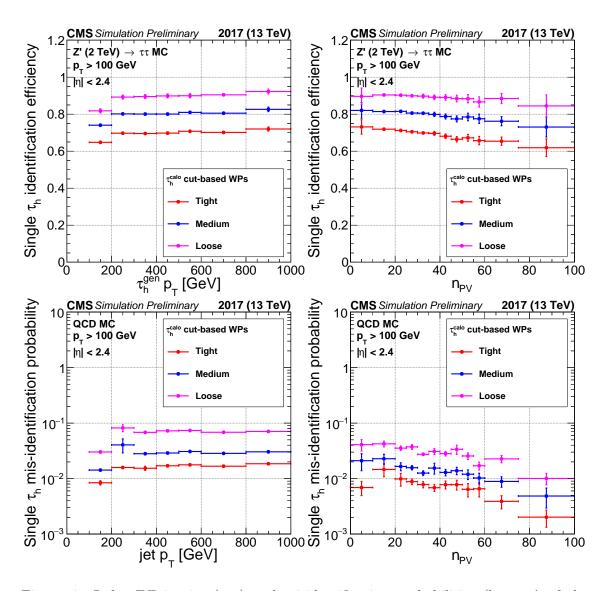


Figure 4: Left: Efficiencies (top) and misidentification probabilities (bottom) of the different isolation-based calo-tau working points as a function of generated  $\tau_h$   $p_T$  (in  $Z'(2 \text{ TeV}) \to \tau \tau$  events) and jet  $p_T$  (in QCD events) respectively. Right: Same as left, but as a function of the number of vertices.

126

130

131

132

133

134

135

136

138

139

140

141

151

- m: Invariant mass of the calo-tau.
- $E_T^{\mathrm{iso}}$ : Sum of the ECAL energy deposits (transverse component) in the isolation annulus.
  - $d_{xy}^{\text{sig-trk}_1}$ : The transverse impact parameter of the leading signal track.
  - $d_z^{\text{sig-trk}_1}$ : The longitudinal impact parameter of the leading isolation track.
  - $p_T$  weighted average of  $\Delta R$  between the  $\tau_h^{\rm calo}$  and the following:
    - The ECAL energy deposits in the signal cone ( $\Delta R < 0.15$  w.r.t. the leading signal track).
    - The ECAL energy deposits in the isolation annulus (0.15 <  $\Delta R$  < 0.5 w.r.t. the leading signal track).

The number of vertices in the event has also been used by the BDT so that it learns the pileup dependence of the variables and the training is pileup independent. The performance of the different working points of the MVA-based discriminant (as a function of  $p_T$  and pileup conditions) in  $Z'(2 \text{ TeV}) \to \tau\tau$  events is shown in Figure 5. Both the efficiency and misidentification probability are flat across a wide range of  $p_T$ . The effect of pileup has also been minimized, as can be seen from flatness of the efficiency and misidentification probability across the number of vertices.

# Comparison between $au_h^{ m calo}$ and $au_h^{ m HPS}$ performances

The ROC curves of both the isolation-based and the MVA-based discriminators are shown for HPS-taus and calo-taus in Figure 6. The figure also shows some of the standard HPS-tau working points, namely very-loose (VL), loose (L), medium (M), tight (T), and very-tight (VT). Clearly the calo-tau MVA-based discriminant performs better than the isolation-based discriminant, as expected. However, the interesting feature is that the calo-tau algorithm is able to reach higher efficiencies (> 70 %) than the HPS-tau algorithm and performs better in that region .

#### Conclusion

The excellent performance of the calo-tau algorithm in the high efficiency region can be useful for increasing the signal sensitivity of high momentum tau final state searches which suffer from low event yields in the search region. This can be confirmed after performing a realistic analysis to obtain the sensitivity of a given signal process involving high  $p_T$  taus.

#### 56 References

- 157 [1] The CMS collaboration, Performance of reconstruction and identification of  $\tau$  leptons 158 decaying to hadrons and  $\nu_{\tau}$  in pp collisions at  $\sqrt{s}$  =13 TeV, Journal of Instrumentation 159 **13**(10), P10005 (2018).
- The CMS collaboration, Reconstruction and identification of  $\tau$  lepton decays to hadrons and  $\nu_{\tau}$  at CMS, Journal of Instrumentation 11(01), P01019 (2016).

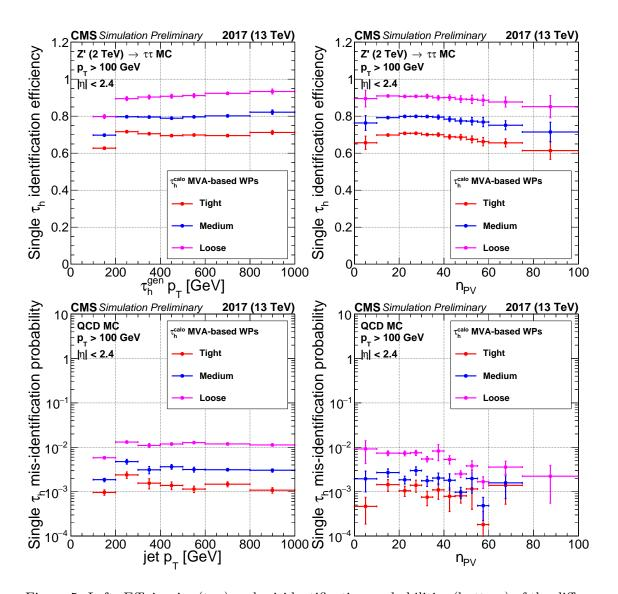


Figure 5: Left: Efficiencies (top) and misidentification probabilities (bottom) of the different MVA-based calo-tau working points as a function of generated  $\tau_h$   $p_T$  (in  $Z'(2 \text{ TeV}) \rightarrow \tau\tau$  events) and jet  $p_T$  (in QCD events) respectively. Right: Same as left, but as a function of the number of vertices.

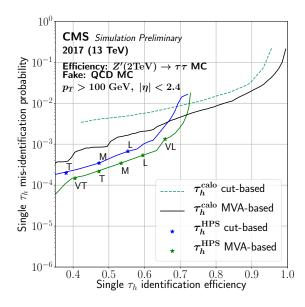


Figure 6: The ROC curves of the calo-tau and HPS-tau algorithms.

<sup>162</sup> [3] The CMS Collaboration, Performance of  $\tau$ -lepton reconstruction and identification in CMS, Journal of Instrumentation 7(01), P01001 (2012).