Hyperons - a strange key to the strong interaction

Karin Schönning^{1*}, for the BESIII and PANDA collaborations

1 Department of Physics and Astronomy, Uppsala University * karin.schonning@physics.uu.se

January 8, 2020



Proceedings for the 24th edition of European Few Body Conference, Surrey, UK, 2-4 September 2019

Abstract

Hyperons provide new insights into two of the most challenging problems in contemporary physics: a coherent and quantitative description of the strong interaction, and the matter-antimatter asymmetry of the Universe. In these proceedings, I will demonstrate the merits of hyperons as a diagnostic tool using two recent measurements by the BE-SIII experiment as an illustrative example. Furthermore, I will highlight the prospect of future hyperon studies with the next-generation experiment PANDA at FAIR.

Contents

1	Intro	oductio	n	2
2	Нур	3		
3	Нур	3		
	3.1	Previo	5	
	3.2	New h	yperon structure measurement with BESIII	5
		3.2.1	The BESIII experiment	5
		3.2.2	Analysis and formalism	6
		3.2.3	Results	6
	3.3	Future	e prospects	6
4	Нур	eron De	7	
	4.1	CP test	8	
		4.1.1	Formalism	8
		4.1.2	Recent measurement of A decays	8
		4.1.3	Future measurements with BESIII	9
5	Futu	9		
	5.1	The PA	9	
	5.2	Prospe	9	
6	Con	clusion	10	
Re	feren	11		

1 Introduction

If I were to summarise the diversity of topics and discussions at the Few Body Conference with one over-arching theme, it would be *nucleons*. A large part of the community take an interest in how nucleons form bound systems and how they interact with other nucleons, either when being brought to collide in experiments, or in macroscopic objects such as stars. The hadron oriented community explore its building blocks, the quarks, and their interactions. Constituting the major part of the visible mass of Universe, nucleons earned their place in the spotlight a century after its discovery ¹. In fact, many of the most challenging questions in contemporary physics manifest themselves in our difficulties in understanding the nucleon features from first principles.

- *Abundance:* There is much more matter (nucleons) than anti-matter (anti-nucleons) in the Universe. If this was not fine-tuned at the Big Bang, then this asymmetry must be of dynamical origin [1].
- *Spin:* The sum of the measured valence quarks' contribution to the nucleon spin is only about half of the total spin [2].
- *Mass:* The nucleon mass is dynamically generated by the strong interaction and described in terms of effective degrees of freedom [3].
- *Structure:* The neutron has an intriguing charge distribution: negative in the centre and at the rim, positive in between [4]. For a ground-state wave function, this kind of wiggles is surprising.
- *Size:* The electric radius of the proton has been determined from electron-proton scattering, from the spectrum of electronic hydrogen and from the spectrum of muonic hydrogen. Until recently, most measurements using electrons resulted in a larger proton radius than the results obtained with muons [5].

The abundance relates to the origin of the Universe and searches for physics beyond the Standard Model at the *Precision Frontier*. The spin, mass and structure are consequences of the non-perturbative nature of the strong interaction. In this sense, the study of these features approaches the Standard Model at the *Low Energy Frontier*. The proton radius puzzle has put lepton universality into question. However, in a recent measurement of electronic hydrogen, a smaller radius was obtained that was in agreement with measurements with muons [6]. The internal disagreements of the electron data remain to be understood. This is also discussed in other contributions to this conference, for example Ref. [7].

An often successful approach in physics to obtain clues about an enigmatic system is to make a change to the system and see how it reacts. For instance, one can [8]:

- 1. Scatter on it
- 2. Excite it
- 3. Replace one of the building blocks

¹Here, I refer to the discovery of the proton in 1919 by Rutherford - the neutron was discovered in 1932 by Chadwick.

Starting with nucleons, we obtain *hyperons* through the third item: replacing a light quark by a strange, charm or bottom quark. In these proceedings, I will outline how different hyperon physics topics emerge from this approach and how they relate to the underlying, fundamental questions. Furthermore, I will discuss how these topics can be studied at existing facilities, *e.g.* BESIII, and future facilities, *e.g.* PANDA.

2 Hyperons

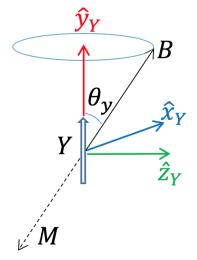


Figure 1: The $Y \rightarrow BM$ decay, with the spin direction of *Y* along the *y*-axis.

Hyperons are suitable for studying the strong interaction at the scale where quarks form hadrons. The minimum scale probed in a given reaction depends on the mass of the interacting entities. For strange hyperons, the scale is governed by the mass of the strange quark, $m_s \approx 95 \text{ MeV}/c^2$. This is close to the cut-off $\Lambda_{QCD} \approx 200 \text{ MeV}/c^2$, defining the scale where quarks are confined into hadrons. As a consequence, the relevant degrees of freedom of such processes are unclear: quarks and gluons, or hadrons? Strange hyperons therefore probe the confinement domain of the strong interaction. This is in stark contrast to the more than ten times heavier charm quark ($m_c \approx 1275 \text{ MeV}/c^2$), that probes the scale where perturbative QCD breaks down. Processes involving charmed hyperons can be used to bridge the transition region between perturbative and non-perturbative QCD.

Hyperons have an advantage compared to nucleons: their spin is traceable through their *self-analysing* decays. Weak decay amplitudes can have a parity conserving and a parity violating part. As a consequence, the daughter particles from

a hyperon decay are emitted according to the direction of the spin of the mother hyperon. Figure 1 illustrates the two-body decay $Y \rightarrow BM$, where a spin 1/2 hyperon Y decays into a spin 1/2 baryon B and a pseudo-scalar meson M. The angular distribution $W(\cos \theta_B)$ of B in the rest system of Y can be expressed in terms of the polarisation $P_y(\cos \theta_Y)$ with respect to some reference axis \vec{y} as a function of the Y scattering angle θ_Y [9,10]

$$W(\cos\theta_B) = \frac{1}{4\pi} (1 + \alpha P_y(\cos\theta_Y)\cos\theta_B).$$
(1)

 P_y carries information about the production process and depends on the energy. The decay asymmetry α is independent of the production mechanism and instead related to the interference between the parity violating and the parity conserving decay amplitudes, T_s and T_p [11]. Equation 1 shows how parameters with physical meaning can be extracted from measurable quantities and demonstrates the unique potential of the hyperon as a diagnostic tool.

In Figure 2, we illustrate how hyperons connect two fundamental questions, resulting in four emerging research topics. In these proceedings, we will focus on hyperon structure and hyperon decays.

3 Hyperon Structure

The electromagnetic structure of hadrons is probed in interactions between hadrons and virtual photons. ElectroMagnetic Form Factors (EMFFs) describe the inner, dynamical structure

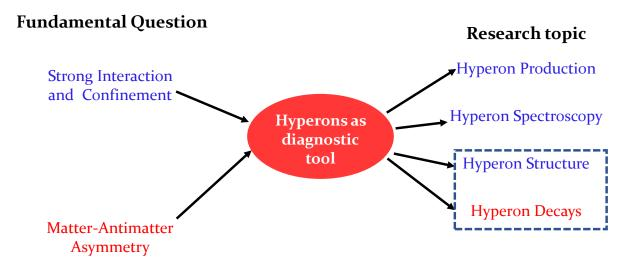


Figure 2: Conceptual map of hyperon physics topics, showing how the two overarching fundamental questions (left) can be approached by a common diagnostic tool, *i.e.* hyperons (middle). From this, the different subtopics emerge (right). The colour-coding indicates which questions are related to which research and the dashed rectangle marks the focus of these proceedings.

and quantify the deviation from a point-like state. EMFFs are functions of the momentum transfer squared, q^2 , carried by the virtual photon. As fundamental observables of the strong interaction, theoretical predictions of EMFFs can be made using *e.g.* Chiral Perturbation Theory [12, 13] or Lattice QCD [14].

EMFF's can be *space-like* ($q^2 < 0$, to the left in Fig. 3), studied in elastic electron-hadron scattering, or *time-like* ($q^2 > 0$, to the right of the *y*-axis in Fig. 3). The electric and the magnetic form factors in the space-like region have an intuitive interpretation since, in the so-called Breit frame, they are the Fourier transforms of the charge and magnetisation densities [4, 15]. Unfortunately, the space-like region is difficult to access experimentally for the unstable hyperons, since they are unfeasible as beams or targets in electron-hyperon scattering experiments. Instead, time-like form factors constitute the most viable structure observables for hyperons [16].

In the time-like region, the EMFFs can be complex with a relative phase. This phase reflects the fluctuation of the virtual photon into intermediate hadron-antihadron states whose amplitudes interfere. A non-zero phase polarises effect on the final state hyperons, even if the initial state is unpolarised [17].

From the experimentally accessible time-like form factors, the more intuitive space-like form factors can be calculated using dispersion relations. For example, the asymptotic behavior of the time-like EMFFs as $q^2 \rightarrow \infty$ can be obtained from the corresponding space-like region as a consequence of the Phragmén-Lindelöf theorem [18]. Above a certain scale where q^2 is large, the space-like and the time-like form factors should approach the same value. For nucleons, being accessible in the space-like as well as in the time-like region, the onset of this scale is straight-forward to test. For hyperons, we must proceed differently. Since we know that in the space-like region, EMFFs are real, we infer that the same must be true in the time-like region when $q^2 \rightarrow \infty$. This means that the phase must be an integer multiple of π , depending on the q^2 -power-law behaviour [19,20] and the possible presence of spacelike zeros [16]. However, for intermediate q^2 , the phase can be non-zero, which results in polarised hyperons and antihyperons in the final state. Thanks to the self-analysing decays of hyperons, the polarisation is experimentally accessible. Hence, polarised hyperons offer an alternative way to study the asymptotic behaviour of hyperon form factors: by measuring the phase at different q^2 , the onset of the scale at which the hyperon time-like EMFFs approach the space-like can be established.

The time-like region can be further divided into two distinct parts with respect to the momentum transfer squared, q^2 :

- The high- q^2 part, explored when an e^+e^- pair annihilates to form a hyperon-antihyperon pair $(e^+e^- \rightarrow Y_1 \bar{Y}_2)$, see Figure 2 a). This region covers momentum transfers larger than the sum of the masses of the produced hyperons $(q^2 > (m_{Y_1} + m_{Y_2})^2)$.
- The low- q^2 part, probed in hyperon Dalitz decays ($Y_1 \rightarrow Y_2 e^+ e^-$, see Figure 2 b) and covering momentum transfers below the difference in mass between the hyperons ($q^2 < (m_{Y_1} m_{Y_2})^2$).

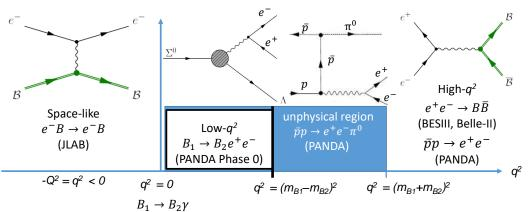


Figure 3: Processes for extracting EMFF in the space-like (left) and time-like (right) region. The low- q^2 ($4m_e^2 < q^2 < (M_{B1} - M_{B2})^2$) part of the time-like region is studied by Dalitz decays, the unphysical region ($4m_e^2 < q^2 < (M_{B1} + M_{B2})^2$) by $\bar{p}p \rightarrow \ell^+ \ell^- \pi^0$ and the high- q^2 region ($q^2 > (M_{B1} + M_{B2})^2$) by $B\bar{B} \leftrightarrow e^+e^-$. Note that the unphysical region is only accessible for protons.

The different q^2 regions with their corresponding form factors and the processes where they are accessed, are shown in Fig. 3.

3.1 Previous measurements

So far, only a few measurements of hyperon form factors exist and they are all in the high q^2 region. Cross section measurements of the $e^+e^- \rightarrow Y\bar{Y}$ process were studied for different hyperons by BaBar [21], CLEO-c [22] and BESIII [23] but the data samples were too small to separate the electric and the magnetic form factor with any conclusive precision. Some information about the structure of Λ_c^+ has been obtained by measurement by Belle [24] and BESIII [25].

3.2 New hyperon structure measurement with BESIII

3.2.1 The BESIII experiment

The Beijing Spectrometer (BESIII) experiment has recently carried out the first complete measurement of the time-like structure of any baryon. The BESIII detector is an integrated part of the Beijing Electron Positron Collider (BEPC-II) [26] and has a geometrical acceptance of 93% of the solid angle. BESIII comprises a small-cell, helium-based main drift chamber (MDC), a time-of-flight system (TOF) based on plastic scintillators, an electromagnetic calorimeter (EMC) made of CsI(Tl) crystals, a muon counter (MUC) made of resistive plate chambers, and a superconducting solenoid magnet with a central field of 1.0 Tesla. A detailed description of the detector and its performance can be found in Ref. [27].

3.2.2 Analysis and formalism

In this work, the reaction $e^+e^- \rightarrow \Lambda \bar{\Lambda}$, $(\Lambda \rightarrow p\pi^-, \bar{\Lambda} \rightarrow p\bar{\pi}^+)$ has been studied. A dedicated data sample corresponding to an integrated luminosity of 66.9 pb⁻¹ was collected for this purpose at a CMS energy of q = 2.396 GeV. The analysis, including event selection, efficiency correction and background treatment, follows common standards and is outlined in Ref. [28].

A complete decomposition of the complex form factors G_E and G_M requires a multi-dimensional analysis of the reaction and the subsequent decays. In Refs. [29, 30], the joint angular distribution of $e^+e^- \rightarrow \Lambda\bar{\Lambda}$, $(\Lambda \rightarrow p\pi^-, \bar{\Lambda} \rightarrow \bar{p}\pi^+)$ was derived in terms of the phase $\Delta\Phi$ and the angular distribution parameter $\eta = (\tau - R^2)/(\tau + R^2)$, where $\tau = q^2/(4m_Y^2)$ and $R = |G_E/G_M|$. The differential cross section of the full process depends on five angles. In particular, the transverse polarisation of Λ , P_y , can be expressed in terms of the phase $\Delta\Phi$ and the Λ scattering angle:

$$P_{y} = \frac{\sqrt{1 - \eta^{2}} \sin \theta \cos \theta}{1 + \eta \cos^{2} \theta} \sin(\Delta \Phi).$$
⁽²⁾

3.2.3 Results

The phase $\Delta \Phi$ and the angular distribution parameter η were estimated by fitting the fivedimensional angular distribution from Ref. [30] to the data using a Maximum Log Likelihood fit. From this, the form factor ratio could be estimated to be $R = 0.96 \pm 0.14 \pm 0.02$, and the phase to be $\Delta \Phi = 37^{\circ} \pm 12^{\circ} \pm 6^{\circ}$. The first uncertainty is statistical and the second is systematic. The latter is estimated from a thorough investigation of possible sources, where the uncertainties from luminosity, tracking and background are found to be negligible. Nonnegligible contributions arise from the fit range and selection criteria. We find that the total systematic uncertainty is about seven times smaller than the statistical for *R* and about two times smaller for $\Delta \Phi$. The correlation coefficient between η and $\Delta \Phi$ is 0.17.

The non-zero value of the relative phase implies that the imaginary part of the electric and the magnetic form factors are different. Equivalently, this means that not only the s-wave but also the d-wave amplitude contribute to the production and their interference results in a polarised final state.

In addition, the cross section was obtained to be $\sigma = 118.7\pm5.3$ (stat.) ±5.1 (sys.) pb. From this, the effective form factor could be extracted to be $|G| = 0.123\pm0.003$ (stat.) ±0.003 (sys.). This is about one half of that of the proton at the corresponding excess energy [31].

From our measurements, we can also learn about the $\Lambda\bar{\Lambda}$ interaction close to threshold. In a recent theory paper [32], predictions were made using Final State Interaction (FSI) potentials [33] from fits to PS185 data from the $\bar{p}p \rightarrow \Lambda\bar{\Lambda}$ reaction [34]. In their work, the sensitivity of *R* and $\Delta\Phi$ to the FSI potential was found to be much more pronounced than that of the total cross section. Our measurement slightly favors the Model I or Model II potential of Ref. [33].

3.3 Future prospects

This first complete hyperon EMFF measurement is a milestone in the study of hyperon structure, where the long-term goal is to describe charge and magnetization densities for hyperons in the same way as for nucleons [4]. In order to achieve this, similar measurements must be carried out at several energies. For this purpose, the methods developed for this study can be applied at other energies, provided the data sample at each energy is large enough. Further measurements can be performed by BESIII (strange and single charm hyperons) and Belle II (primarily charmed hyperons).

In the near future, it will also be possible to carry out pioneering measurements in the low q^2 region from hyperon Dalitz decays with the HADES-PANDA setup. This effort, that combines the excellent di-electron detection capability of HADES with the tracking of hyperon decay products with forward tracker planes from PANDA, is a part of the FAIR Phase 0 campaign [35].

4 Hyperon Decays

According to today's paradigm, equal amounts of matter and antimatter were created in the Big Bang. However, from observations we know that the visible Universe consists of matter, not antimatter. Where did the antimatter go? The dynamical enrichment of matter with respect to antimatter is called *Baryogenesis* [1]. It is only possible if the following criteria are fulfilled:

- Processes exist which violate baryon number conservation.
- Processes exist which violate charge conjugation (C) and charge conjugation and parity (CP) symmetry.
- The processes above have occurred outside thermal equilibrium.

CP violation is possible in weak interactions by the Cabibbo-Kobayashi-Maskawa mechanism [36, 37], now an inherent part of the SM. Numerous CP violating effects in K_0 and B meson decays have been found by BaBar, Belle and at Fermilab and CERN [38]. Very recently, the LHCb collaboration reported the first evidence of CP violation in decays of the charmed D meson [39]. However, since our visible Universe consists largely of spin carrying baryons, it is of highest relevance to look for CP violation also in baryon decays. The only indication of CP violating baryon decay observed so far was seen in the four-body decay of the bottom Λ_b hyperon in LHCb [40]. The deviation is consistent with the SM. In total, no CP violating effects beyond the SM have ever been seen, neither in the meson nor in the baryon sector. Furthermore, all deviations are too small to explain the observed matter-antimatter asymmetry of the Universe. Indeed, Baryogenesis requires physics beyond the SM [41].

In the strange baryon sector, predictions from SuperSymmetry (SuSy) [42] indicate CP violating effects that are up to two orders of magnitude larger than in the SM [43]. Precise measurements of hyperon decays can therefore put SM and beyond SM predictions to the test. Strange hyperons also have the advantage that they predominantly decay into two-body states for which CP-odd observables are straight-forward to define. CP conservation means that particles and antiparticles have the same decay pattern. Hence for a weak, two-body hyperon decay, the asymmetry parameter α in Eq. 1 should be the same as the $-\bar{\alpha}$ of the corresponding antihyperon. Then one can define

$$A_{CP} = \frac{\alpha + \bar{\alpha}}{\alpha - \bar{\alpha}},\tag{3}$$

for which a non-zero value indicates CP violation [9].

In the case of multi-strange hyperons, *e.g.* the Ξ^- , the sequential weak decays provide access to the additional decay asymmetry parameters β and ϕ . From β and $\overline{\beta}$, the asymmetries B_{CP} , B'_{CP} and $\Delta\phi$ can be defined in a similar manner as for A_{CP} in Eq. 3. These are more sensitive to CP violation by a factor of 100 and 10, respectively [44]. The most precise experimental CP test for strange baryons so far is provided by the HyperCP experiment at Fermilab and concerns the sequential decay of the double-strange Ξ^- hyperon [45].

4.1 CP test with BESIII

In BESIII, hyperon decays can be studied in processes like $e^+e^- \rightarrow J/\Psi \rightarrow Y\bar{Y}, Y \rightarrow BM, \bar{Y} \rightarrow \bar{B}M$. Thanks to the relatively large branching fractions of J/Ψ decays into single- and double hyperonantihyperon pairs ($BR \approx 10^{-3}$), we can benefit from the large J/Ψ samples collected by BESIII ($1.2 \cdot 10^9$ in 2012 and 10^{10} in 2018).

4.1.1 Formalism

Most experiments with hadronic probes apply a formalism that only considers the decays, not pinning down the production process. In such an approach, one integrates over all possible spin directions. This simplifies the formulas but leads to loss of information and hence worse precision. In particular, the detector efficiency, typically evaluated from Monte Carlo simulations, is model dependent since it depends on the angular distributions of the generated particles. This introduces a systematic bias for any non-ideal detector that does not cover 100% of the full 4π solid angle. Hyperon-antihyperon production in e^+e^- colliders have the advantage that the production is dominated by photon or vector meson exchange. Therefore, in the production of spin $\frac{1}{2}$ hyperons, only s and d partial waves are expected to contribute. This means that the full production and decay process of weakly decaying, single-strange hyperons can be parameterised in terms of two production parameters, *e.g.* the angular distribution parameter η and the phase $\Delta \Phi$, and two decay parameters α_{V} and $\bar{\alpha}_{\bar{V}}$. The multi-dimensional formalism outlined in Refs. [29, 30] provides a model-independent approach since the only assumption is that the process is dominated by vector exchange. Since the full production and decay process is parameterised, the use of measured information is maximised. As a consequence, the precision for a given sample size is increased.

4.1.2 Recent measurement of Λ decays

The method was implemented in the analysis of $J/\Psi \to \Lambda \bar{\Lambda} (\Lambda \to p \pi^-, \bar{\Lambda} \to \bar{p} \pi^+/\bar{\Lambda} \to \bar{n} \pi^0)$, described in detail in Ref. [46]. The purely charged mode ($p\pi^-\bar{p}\pi^+$ final state) comprised 420000 fully reconstructed events and the charged-neutral ($p\pi^{-}n\pi^{0}$ final state) 47000 events. The phase $\Delta \Phi$ was extracted from the two modes simultaneously and was found to be $\Delta \Phi = 42.4^{\circ} \pm 0.6^{\circ} \pm 0.05^{\circ}$. The decay asymmetry α_{-} for the $\Lambda \rightarrow p \pi^{-}$ decay was obtained to be $0.750 \pm 0.009 \pm 0.004$. This is 17 ± 3 % larger than the previously established value of 0.642 ± 0.013 obtained from a series of experiments in the 1960s and 1970s [47–51]. In these experiments, a different method was used: instead of extracting the decay asymmetry from the Λ decay distribution, it was obtained from the the measured polarisation of the daughter proton. It is difficult to explain the discrepancy in the results since the older papers discuss systematics only briefly. It is also noteworthy that the data samples in previous measurements were about 40 times smaller compared to the recent BESIII sample. The new value, obtained by BESIII, has been accepted by the Particle Data Group in the 2019 update of Ref. [10]. The revision has a large impact on the field of hyperon polarisation physics as a whole. In most experiments, the measured quantity is the product $\alpha_{-}P_{\gamma}$ rather than the polarisation P_{γ} . The latter is instead calculated from the product using the PDG value of α_{-} as input. The updated α_{-} means that all measured values of the polarisation so far must be downscaled by 17%.

In addition to the α_{-} measurement, α_{+} was measured to be $-0.758 \pm 0.010 \pm 0.007$ and α_{0} of the $\bar{\Lambda} \rightarrow \bar{n}\pi^{0}$ decay to be $-0.692 \pm 0.016 \pm 0.006$. From α_{-} and α_{+} , the CP odd asymmetry A_{CP} , defined in Eq. 3, was calculated to be $-0.006 \pm 0.012 \pm 0.007$. This is the most precise CP test of the Λ hyperon decay so far.

4.1.3 Future measurements with BESIII

The world-record sample of $10^{10} J/\Psi$ events collected in 2018 by BESIII opens up unprecedented possibilities. In particular, hitherto unexplored aspects of sequentially decaying Σ^0 , $\Xi^$ and Ξ^0 can be studied. The formalism for decays of charged and neutral Ξ have been outlined in Ref. [52] and that of Σ^0 in Ref. [53]. The latter is an electromagnetic decay and is therefore very unlikely to violate CP symmetry [54]. However, this means that even small signals would indicate new physics.

5 Future hyperon physics with PANDA

The recent, ongoing and future CP tests with BESIII are important milestones in the search for CP violation and thereby gain insights about the matter-antimatter asymmetry of the Universe. However, the data samples that can be achieved will only provide a precision of at most 10^{-3} . To test predictions of the SM and beyond, the precision needs to be improved by at least two orders of magnitude. Among the currently operating or planned facilities world-wide, the anti-Proton ANnihiltions in DArmstadt (PANDA), at the future Facility for Antiproton and Ion Research, is the most suitable for this task.

5.1 The PANDA experiment

In PANDA, hyperon-antihyperon pairs will be produced in antiproton-proton annihilations. The antiprotons will be delivered from the High Energy Storage Ring (HESR) within a momentum range from 1.5 GeV/*c* up to 15 GeV/*c*. During the start-up, referred to as *Phase One*, the HESR will be able to accumulate up to 10^{10} antiprotons within a time span of 1000 s. In a final stage, *Phase Three*, the dedicated Recuperated Experimental Storage Ring (RESR) will allow up to 10^{11} antiprotons to be injected and stored in the HESR. In the HESR, the beam will be stochastically cooled which will enable a beam momentum spread of better than $5 \cdot 10^{-5}$. The antiproton beam will impinge on a hydrogen cluster jet or pellet target. During Phase One, the HESR will provide a luminosity of $\approx 10^{31} \ cm^2 s^{-1}$ whilst the design luminosity of $\approx 2 * 10^{32} \ cm^2 s^{-1}$ will be achieved during Phase Three.

The near 4π solid angle coverage of the PANDA detector will provide exclusive reconstruction of the final state particles, minimising systematic effects from *e.g.* efficiency. PANDA will consist of a target spectrometer part (TS) and a forward spectrometer part (FS). The TS provides precise vertex tracking by the micro vertex detector (MVD), straw tube trackers (STT) and gas electron multiplier detectors (GEM). Time-of-flight detectors (TOF) and detection of internally reflected Cherenkov light (DIRC) offer particle identification and an electromagnetic calorimeter (EMC) will measure energies. The trajectories in the TS are bent by the field of a solenoid magnet providing a field of 2.0 T. The FS consists of straw tube stations for tracking, a dipole magnet, a ring imaging Cherenkov counter (RICH) detector and a TOF for particle identification and a Shashlyk electromagnetic calorimeter. The PANDA detector is described in further detail in Ref. [55].

5.2 Prospects for hyperon physics with PANDA

The fact that hyperons and antihyperons can be produced in two-body reactions is an advantage compared to meson or photon probes, where strangeness conservation requires that the hyperon is produced with the corresponding number of associated kaons. Such manybody final states are difficult to parameterise in terms of partial waves and hence a modelindependent approach, such as the one outlined in Section 3.2.2, is no longer possible. The two-body, particle-antiparticle symmetric final state in PANDA is more straight-forward to parameterise. Therefore it provides excellent conditions for the planned hyperon physics programme that includes hyperon production, hyperon structure, hyperon spectroscopy and, in Phase Three, CP tests in hyperon decays.

The main advantage compared to e^+e^- colliders are the large cross sections for hyperonantihyperon pair production. Existing data from single- and double-strange hyperons [56] indicate cross sections within and above the microbarn range, as shown in Figure 4.

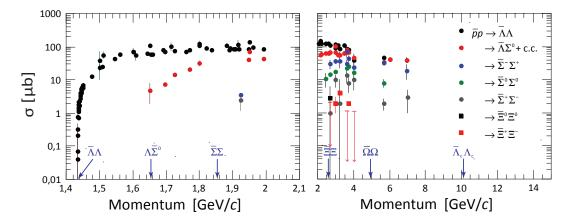


Figure 4: The cross sections of various hyperon-antihyperon pairs produced in antiproton-proton annihilations. The data are primarily from the PS185 experiment at LEAR and compiled in Ref. [56].

In order to investigate the prospects of hyperon physics with PANDA in more detail, simulation studies have been performed in a recent campaign. The following processes were studied:

• $\overline{p}p \to \overline{\Lambda}\Lambda, \overline{\Lambda} \to \overline{p}\pi^+, \Lambda \to p\pi^-$ at $p_{\overline{p}} = 1.64 \text{ GeV/c}[57]$

•
$$\overline{p}p \to \overline{\Sigma}^0 \Lambda, \overline{\Sigma}^0 \to \overline{\Lambda}\gamma, \overline{\Lambda} \to \overline{p}\pi^+, \Lambda \to p\pi^-$$
 at $p_{\overline{p}} = 1.77$ and 6.0 GeV/c [58].

•
$$\overline{p}p \to \overline{\Xi}^+ \Xi^-, \overline{\Xi}^+ \to \overline{\Lambda}\pi^+, \Xi^- \to \Lambda\pi^-$$
 at $p_{\overline{p}} = 4.6$ and 7.0 GeV/c [57].

The simulations were performed using the PandaROOT framework [59], with ideal pattern recognition and particle identification. Additional selection criteria were applied that mimic the effects from a full, realistic implementation. The resulting signal efficiencies are given in Table 1 and show that the exclusive hyperon reconstruction rates will be high. Combined with the low background level, this demonstrates the potential of PANDA as a hyperon factory.

6 Conclusion

Hyperons provide a powerful diagnostic tool that sheds light on two of the most challenging problems in contemporary physics: the strong interaction in the confinement domain and the matter-antimatter asymmetry of the Universe. In particular, its experimentally accessible spin properties provide new insights into hyperon structure as well as clean tests of CP violation in hyperon decays. New measurements from BESIII provide important milestones in understanding hyperon structure and decay. The future PANDA experiment at FAIR will be a veritable hyperon factory, where many aspects of hyperon physics can be studied with unprecedented precision. Already in 2020-2021, it will be possible to perform pioneering measurements of the low-energy structure of hyperons through the FAIR Phase 0 initiative HADES/PANDA.

Table 1: Results from simulation studies of the various production reactions of ground state hyperons [57,58]. The efficiencies are for exclusive reconstruction, *i.e.* considering all final state particles. The S/B denotes signal-to-background ratio and the asterisk * the upper limit of a 90% confidence interval.

$p_{\overline{p}}$ (GeV/c)	Reaction	σ (μb)	Eff (%)	Decay	S/B	Rate (s^{-1}) at 10^{31} cm ⁻² s ⁻¹	Rate (s^{-1}) at $2 \cdot 10^{32}$ cm ⁻² s ⁻¹
1.64	$\overline{p}p \rightarrow \overline{\Lambda}\Lambda$	64.0 [34]	15.7 [57]	$\Lambda \to p \pi^-$	114 [57]	44	880
1.77	$\overline{p}p \to \overline{\Sigma}^0 \Lambda$	10.9 [<mark>34</mark>]	5.3 [<mark>58</mark>]	$\Sigma^0 \to \Lambda \gamma$	> 11* [58]	2.4	48
6.0	$\overline{p}p \to \overline{\Sigma}^0 \Lambda$	20.0 [<mark>60</mark>]	6.1 [58]	$\Sigma^0 \to \Lambda \gamma$	21 [58]	5.0	100
4.6	$\overline{p}p \to \overline{\Xi}^+ \Xi^-$	1.0 [61]	8.2 [57]	$\Xi^- \!\rightarrow \Lambda \pi^-$	274 [57]	0.3	6
7.0	$\overline{p}p \rightarrow \overline{\Xi}^+ \Xi^-$	0.3 [<mark>61</mark>]	7.9 [57]	$\Xi^- \!\rightarrow \Lambda \pi^-$	165 [57]	0.1	2

Acknowledgements

This work was supported by the Knut and Alica Wallenberg Foundation (Contract No. 2016.0157), the Swedish Research Council (No. 2013-04278) and STINT (No. CH2018-7756).

References

- [1] A. D. Sakharov, Violation of CP Invariance, C asymmetry, and baryon asymmetry of the universe, Pisma Zh. Eksp. Teor. Phys. Fiz. 5, 32 (1967), doi:10.1070/PU1991v034n05ABEH002497.
- [2] C. A. Aidala et al., The Spin Structure of the Nucleon, Rev. Mod. Phys. 85, 655 (2013),doi:10.1103/RevModPhys.85.655
- [3] S. Scherer and M. R. Schindler, *Infrared renormalization of two-loop integrals* and the chiral expansion of the nucleon mass Lect. Notes Phys. **830**, 1 (2012), doi:10.1016/j.nuclphysa.2008.01.023.
- [4] G. A. Miller, Charge Densities of the Neutron and Proton, Phys. Rev. Lett. 99, 112001 (2007), doi:10.1103/PhysRevLett.99.112001.
- [5] R. Pohl et al., The Size of the Proton, Nature 466 213 (2010), doi:doi: 10.1038/na-ture09250; C. E. Carlson, The Proton Radius Puzzle, Prog. Part. Nucl. Phys. 82, 59 (2015), doi:10.1016/j.ppnp.2015.01.002.
- [6] N. Bezginov et al., A measurement of the atomic hydrogen Lamb shift and the proton charge radius, Science **365**, Issue 6457, 1007-1012 (2019), doi:10.1126/science.aau7807.
- [7] S. Bacca, these proceedings (2019).
- [8] C. Granados, S. Leupold and E. Perotti, The electromagnetic Sigma-to-Lambda hyperon transition form factors at low energies, Eur. Phys. J. A 53, 17 (2017), doi:10.1140/epja/i2017-12324-4.
- [9] I. I. Bigi, A. I. Sanda, *CP violation* Cambridge Monographs on Particle Physics, Nuclear Physics and Cosmology, **vol. 9**, Cambridge University Press (2000).

- [10] The Particle Data Group, *The Review of Particle Physics*, Phys. Rev. D 98, 030001 (2018), doi:10.1103/PhysRevD.98.030001.
- [11] T. D. Lee and C. N. Yang, General Partial Wave Analysis of the Decay of a Hyperon of Spin 1/2, Phys. Rev. 108, 1645 (1957), doi:10.1103/PhysRev.108.1645.
- S. Weinberg, Effective chiral lagrangians for nucleon-pion interactions and nuclear forces, Nucl. Phys. B 363, 3 (1991), doi:10.1016/0550-3213(91)90231-L.
- [13] R. Machleidt and D. R. Entem, *Chiral effective field theory and nuclear forces*, Phys. Rep. 503, 1 (2011), doi:10.1016/j.physrep.2011.02.001.
- [14] S. Boinepalli et al., Precision electromagnetic structure of octet baryons in the chiral regime, Phys. Rev. D 74 093005 (2006), doi:10.1103/PhysRevD.74.093005; H-W. Lin et al., Strange baryon electromagnetic form factors and SU(3) flavor symmetry breaking, Phys. Rev. D 79, 074507 (2009), doi:10.1103/PhysRevD.79.074507; P. E. Shanahan et al., Magnetic form factors of the octet baryons from lattice QCD and chiral extrapolation, Phys. Rev. D 89, 074511 (2014), doi:10.1103/PhysRevD.89.074511.
- [15] V. Punjabi et al., The structure of the nucleon: Elastic electromagnetic form factors, Eur. Phys. J. A 51, 79 (2015), doi:10.1140/epja/i2015-15079-x.
- [16] S. Pacetti et al., Proton electromagnetic form factors: Basic notions, present achievements and future perspectives, Phys. Rep. 550-551, 1 (2015), doi:10.1016/j.physrep.2014.09.005.
- [17] A. Z. Dubnickova et al., Investigation of the baryon electromagnetic structure by polarization effects in $e^+e^- \rightarrow B\bar{B}$ processes, Nuovo Cim. A **109** 241 (1996) doi:10.1007/BF02731012.
- [18] E. C. Titschmarsh, The Theory of Functions, Oxford University Press (1939).
- [19] V. A. Matveev, R. M. Muradyan and A. N. Tavkhelidze, Theor. Mat. Fiz. 15, 332 (1973).
- [20] S. Brodsky and G. R. Farrar, Scaling Laws at Large Transverse Momentum, Phys. Rev. Lett. 31, 1153 (1973), doi:10.1103/PhysRevLett.31.1153.
- [21] BaBar collaboration, Study of $e^+e^- \rightarrow \Lambda \bar{\Lambda}$, $\Lambda \bar{\Sigma}^0$, and $\Sigma^0 \bar{\Sigma}^0$ using initial state radiation with BABAR, Phys. Rev. **D** 76, 092006 (2007), doi:10.1103/PhysRevD.76.092006.
- [22] S. Dobbs et al., First Measurements of Timelike Form Factors of the Hyperons Λ, Σ⁰, Σ⁺, Ξ⁰, Ξ⁻, and Omega⁻, and Evidence of Diquark Correlations, Phys. Lett. **B 739**, 90 (2014), doi:10.1016/j.physletb.2014.10.025; S. Dobbs et al., Hyperon form factors and diquark correlations, Phys. Rev. **D 96**, 092004 (2017), doi:10.1103/PhysRevD.96.092004.
- [23] BESIII Collaboration, Observation of a cross-section enhancement near mass threshold in $e^+e^- \rightarrow \Lambda\bar{\Lambda}$, Phys. Rev. **D** 97, 032013 (2018), doi:10.1103/PhysRevD.97.032013.
- [24] Belle Collaboration, Observation of a Near-Threshold Enhancement in the e⁺e⁻ → Λ_c⁺Λ_c⁻ Cross Section Using Initial-State Radiation, Phys. Rev. Lett. **101**, 172001 (2008), doi:10.1103/PhysRevLett.101.172001.
- [25] BESIII Collaboration, Precision Measurement of the e⁺e⁻ → Λ_c⁺Λ_c⁻ Cross Section Near Threshold, Phys. Rev. Lett. **120**, 132001 (2018), doi:10.1103/PhysRevLett.120.132001.
- [26] F. A. Harris et al., BEPCII and BESIII, Int. J. Mod. Phys. A 24, 377 (2009), doi:10.1142/S0217751X09043705.

- [27] BESIII Collaboration, *Design and Construction of the BESIII Detector*, Nucl. Instrum. Meth. A **614**, 345 (2010), doi:10.1016/j.nima.2009.12.050.
- [28] BESIII Collaboration, Complete Measurement of the Λ Electromagnetic Form Factors, Phys. Rev. Lett. 123, 122003 (2019), doi:10.1103/PhysRevLett.123.122003.
- [29] G. Fäldt, Polarization observables in the reaction, Eur. Phys. J. A 52, 141 (2016), doi:10.1140/epja/i2016-16141-y.
- [30] G. Fäldt and A. Kupsc, *Hadronic structure functions in the* $e^+e^- \rightarrow \Lambda \overline{\Lambda}$ *reaction*, Phys. Lett. **B 772**, 16 (2017), doi:10.1016/j.physletb.2017.06.011.
- [31] BESIII Collaboration, Study of the process e⁺e⁻ → pp̄ via initial state radiation at BESIII, Phys. Rev. D 99, 9, 092002 (2019), doi:10.1103/PhysRevD.99.092002.
- [32] J. Haidenbauer, U.-G. Meißner, The electromagnetic form factors of the Λ in the timelike region, Phys. Lett. B 761, 456 (2016) doi:10.1016/j.physletb.2016.08.067.
- [33] J. Haidenbauer et al., Reaction $p\bar{p} \rightarrow \Lambda\bar{\Lambda}$ in the meson-exchange picture, Rev. C 45, 931 (1992), doi:10.1103/PhysRevC.45.931.
- [34] E. Klempt, F. Bradamante, A. Martin, J.-M. Richard, Antinucleon–nucleon interaction at low energy: scattering and protonium, Phys. Rep., 368, p. 119 (2002), doi:10.1016/S0370-1573(02)00144-8.
- [35] J. Adamczewski-Musch et al., Proposal for experiments at SIS18 during FAIR Phase 0 (2017).
- [36] M. Kobayashi and T. Maskawa, CP-Violation in the Renormalizable Theory of Weak Interaction, Prog. Theor. Phys. 49, 652 (1973), doi:10.1143/PTP.49.652.
- [37] N. Cabibbo, Unitary Symmetry and Leptonic Decays, Phys. Rev. Lett. 10, 531 (1963), doi:10.1103/PhysRevLett.10.531;
- [38] The Particle Data Group, CP violation in the quark sector, Phys. Rev. D 98, 030001 (2018) doi:10.1103/PhysRevD.98.030001.
- [39] LHCb Collaboration, Observation of CP Violation in Charm Decays, Phys. Rev. Lett. **122**, 211803 (2019), doi:10.1103/PhysRevLett.122.211803.
- [40] LHCb Collaboration, Measurement of matter–antimatter differences in beauty baryon decays, Nature Phys. 13, 391 (2017), doi:10.1038/nphys4021.
- [41] L. Canetti et al., Matter and antimatter in the universe, New J. Phys. 14, 095012 (2012), doi:10.1088/1367-2630/14/9/095012.
- [42] X.-G. He et al., CP violation in hyperon decays from supersymmetry, Phys. Rev. D 61, 071701 (2000), doi:10.1103/PhysRevD.61.071701.
- [43] J. Tandean et al., CP violation in hyperon nonleptonic decays within the standard model, Phys. Rev. D 67, 056001 (2003), doi:10.1103/PhysRevD.67.056001.
- [44] J. F. Donogue et al., Hyperon decays and CP nonconservation, Phys. Rev. D 34 833 (1986), doi:10.1103/PhysRevD.34.833.
- [45] HyperCP Collaboration, Search for CP Violation in Charged Ξ⁻ and Λ Hyperon Decays, Phys. Rev. Lett. 93, 262001 (2004), doi:10.1103/PhysRevLett.93.262001.

- [46] BESIII Collaboration, Polarization and entanglement in baryon–antibaryon pair production in electron–positron annihilation, Nature Phys. 15, p. 631–634 (2019), doi:10.1038/s41567-019-0494-8.
- [47] J. W. Cronin et al., Measurement of the Decay Parameters of the Λ⁰ Particle, Phys. Rep. 129 1795 (1963), doi:10.1103/PhysRev.129.1795.
- [48] O. E. Overseth *et al.*, *Time Reversal Invariance in* Λ⁰ *Decay*, Phys. Rev. Lett. **19**, 391 (1967), doi:10.1103/PhysRevLett.19.391.
- [49] P. M. Dauber et al., Production and Decay of Cascade Hyperons, Phys. Rep. 179, 1262 (1963), doi:10.1103/PhysRev.179.1262.
- [50] W. E. Cleland *et al.*, *A* measurement of the β -parameter in the charged nonleptonic decay of the Λ^0 hyperon, Nucl. Phys. B **40**, 221 (1972), doi:10.1016/0550-3213(72)90544-5.
- [51] P. Astbury et al., Measurement of the differential cross section and the spin-correlation parameters P, A and R in the backward peak of $\pi^- p \rightarrow K^0 \Lambda$ at 5 GeV/c, Nucl. Phys. B **99**, 30 (1975), doi:10.1016/0550-3213(75)90054-1.
- [52] P. Adlarson and A. Kupsc, *CP symmetry tests in the cascade-anticascade decay of charmonium*, sub. to Phys. Rev. D. arXiv[hep-ph]:1908.03102 (2019).
- [53] G. Fäldt and K. Schönning, Sequential hyperon decays in the reaction $e^+e^- \rightarrow \Sigma^0 \bar{\Sigma}^0$, sub. to Phys. Rev. D. arXiv[hep-ph]:1908.04157 (2019).
- [54] S. Nair et al., Constraining P and CP violation in the main decay of the neutral Sigma hyperon, Phys. Lett. B 788, 535 (2019), doi:10.1016/j.physletb.2018.09.065.
- [55] PANDA Collaboration, PANDA Technical Progress Report, FAIR-ESAC (2005).
- [56] T. Johansson, Antihyperon-Hyperon Production inAntiproton-Proton Collisions, AIP Conference Proceedings 796, 95 (2005), doi:10.1063/1.2130143.
- [57] W. Ikegami-Andersson, *Future Spin Observables Measurements with the PANDA Detector at FAIR*, proceedings of the 6th International Workshop for Next Generation Scientists (FAIRNESS 2019), Arenzano, Italy, May 20-24 (2019).
- [58] G. Perez Andrade, *Production of the* Σ^0 *hyperons in the PANDA experiment at FAIR*, Master thesis, Uppsala University (2019).
- [59] Stefano Spataro et al., The PandaRoot framework for simulation, reconstruction and analysis. Journal of Physics: Conference Series, 331(3):032031 (2011).
- [60] H. Becker et al., Measurement of the reactions $\bar{p}p \rightarrow \bar{\Lambda}\Lambda$, $\bar{p}p \rightarrow \bar{\Lambda}\Sigma^0$ and $\bar{p}p \rightarrow \bar{\Lambda}(missingmass)$ at 6 GeV, Phys. B **141**, 48 (1978), doi:10.1016/0550-3213(78)90333-4.
- [61] A. B. Kaidalov and P. E. Z. Volkovitsky, *Binary reactions in anti-p p collisions at intermediate-energies*, Z. Phys. C **63** 51 (1994), doi:10.1007/BF01580332.