Muon Decay

W. Fetscher¹*

1 Institute for Physics and Astrophysics, ETH Zürich

* fetscher@phys.ethz.ch

June 1, 2021

Review of Particle Physics at PSI doi:10.21468/SciPostPhysProc.2

Abstract

2

5

- 8 The decay of the muon has been studied at PSI with several precision measurements:
- 9 The longitudinal polarization $P_L(E)$ with the muon decay parameters ξ' , ξ'' , the Time-
- Reversal Invariance (TRI) conserving transverse polarization $P_{T_1}(E)$ with the muon de-
- cay parameters η , η'' , the TRI violating transverse polarization $P_{T_2}(E)$, with α'/A , β'/A
- and the muon decay asymmetry with $P_{\mu}\xi$. The detailed theoretical analysis of all mea-
- surements of normal and inverse muon decay has led for the first time to a lower limit
- $|g_{LL}^V| > 0.960$ ("V A") and upper limits for nine other possible complex couplings, espe-
- cially the scalar coupling $|g_{II}^S| < 0.550$ which had not been excluded before.

16 6.1 Introduction

Muon decay, $\mu^+ \to \overline{\nu}_\mu e^+ \nu_e$, as a purely leptonic process, provides a precise source of information on the charged current weak interaction. Before the advent of the meson factories LAMPF, TRIUMF and SIN, experimental results were scarce and theoretical descriptions inappropriate to uniquely deduce the interaction. In a combined effort, the ETH-SIN group has performed decisive precision measurements and, simultaneously, developed the theoretical description in a way that allowed the determination of the interaction from experimental results, taken exclusively from normal and inverse muon decay.

24 6.2 Hamiltonian

The three leptonic decays $\mu^+ \to \bar{\nu}_\mu e^+ \nu_e$, $\tau^+ \to \bar{\nu}_\tau \mu^+ \nu_\mu$ and $\tau^+ \to \bar{\nu}_\tau e^+ \nu_e$, as well as their charge conjugate decays, can be described by the most general, local, derivative-free and lepton-number conserving four-fermion point interaction Hamiltonian. The point interaction allows the use of equivalent Hamiltonians, which differ in the way the fermions are grouped 28 together [1,2]. The older literature preferred a "charge retention" form with parity-odd and parity-even terms in which e^+ and μ^+ , as the usually detected particles, were grouped to-30 gether [3,4]. This had the advantage that limits to some coupling constants could be obtained 31 from then existing results. The disadvantage was that this Hamiltonian represents interactions proceeding via the exchange of a neutral boson X that would carry the lepton numbers both 33 of muon and electron, and so would not be universal. The use of a "charge-changing" form, where the charged leptons are grouped with their neutrinos and which is adapted to charged 35 boson exchange, results in absolute values of differences of coupling constants. Both of these 36 forms are complicated by the fact that a fully parity-violating interaction, such as e.g. the *V* – *A*interaction, is represented by four coupling constants C_V , C'_V , C_A and C'_A .

47

48

49

In the following, we will use a charge-changing Hamiltonian characterized by fields of 39 definite handedness [5,6]. We use the notation of Fetscher et. al. [7], who in turn use the sign 40 conventions and definitions of Scheck [8]. The matrix element is then given by

$$M = 4 \frac{G_{\rm F}}{\sqrt{2}} \sum_{\substack{\gamma = S, V, T \\ \varepsilon \mid \mu = R \mid L}} g_{\varepsilon\mu}^{\gamma} \langle \bar{e}_{\varepsilon} | \Gamma^{\gamma} | (\nu_{e})_{n} \rangle \langle (\bar{\nu}_{\mu})_{m} | \Gamma_{\gamma} | \mu_{\mu} \rangle. \tag{6.1}$$

Here, G_F is the Fermi coupling constant, while $\gamma = S, V, T$ labels a 4-scalar, 4-vector, or 42 4-tensor interaction; and $\varepsilon, \mu = R, L$ indicate the chirality (right- or left-handed) of the spinors of the electron or muon. The chiralities n and m of the v_e and \bar{v}_{μ} are then determined by the values of γ, ε , and μ . In this picture, the coupling constants $g_{\varepsilon\mu}^{\gamma}$ have a simple physical interpretation: $n_{\gamma}|g_{\varepsilon\mu}^{\gamma}|^2$ is equal to the (relative) probability for a μ -handed muon to decay into an ε -handed electron by the interaction γ^{γ} ; the factors $n_S=1/4$, $n_V=1$ and $n_T=3$ take care of the proper normalisation. The standard model thus corresponds to $g_{LL}^V = 1$, with all other couplings being zero.

We emphasise that here right- and left-handed definitely means chirality and not helicity. The left-handed spinor $\check{\chi}$ of a fermion in its rest system transforms under a Lorentz-boost as

$$\chi_L(\mathbf{p}) = \frac{(E+m)\sigma^0 - \mathbf{p} \cdot \boldsymbol{\sigma}}{\sqrt{2m(E+m)}} \stackrel{\circ}{\chi}, \tag{6.2}$$

where σ^0 and σ are the four Pauli matrices. By a parity operation, $\chi_L({\pmb p})$ becomes the righthanded spinor $\chi_R(p)$. Left- and right-handed spinors are contained in separate \mathbb{C} 2-spaces. The right-handed spinor transforms under a Lorentz-boost as

$$\chi_{R}(\mathbf{p}) = \frac{(E+m)\sigma^{0} + \mathbf{p} \cdot \boldsymbol{\sigma}}{\sqrt{2m(E+m)}} \stackrel{\circ}{\chi} . \tag{6.3}$$

The spinor of the antiparticle is given by

$$\varphi_L(\mathbf{p}) = +i\sigma^2 \chi_R^*(\mathbf{p}) \quad \text{and} \quad \varphi_R(\mathbf{p}) = -i\sigma^2 \chi_L^*(\mathbf{p})$$
 (6.4)

6.3 Observables

The differential decay probability to obtain an e^{\pm} with (reduced) energy between x and x + dx, emitted in the direction \hat{x}_3 at an angle between ϑ and $\vartheta + d\vartheta$ with respect to the muon polarization vector P_{μ} , and with its spin parallel to the arbitrary direction $\hat{\zeta}$, neglecting radiative corrections, is given by

$$\frac{\mathrm{d}^2\Gamma}{\mathrm{d}x\,\mathrm{d}\cos\vartheta} = \frac{m_\mu}{4\pi^3} W_{e\mu}^4 G_{\mathrm{F}}^2 \sqrt{x^2 - x_0^2} \cdot \left\{ F_{\mathrm{IS}}(x) \pm P_\mu \cos\vartheta F_{\mathrm{AS}}(x) \right\} \cdot \left\{ 1 + \hat{\boldsymbol{\zeta}} \cdot \boldsymbol{P}_e(x,\vartheta) \right\} \tag{6.5}$$

Here, $W_{e\mu}=\max(E_e)=(m_\mu^2+m_e^2)/(2m_\mu)$ is the maximum e^\pm energy, $x=E_e/W_{e\mu}$ is the reduced energy, $x_0 = m_e/W_{e\mu} = 9.67 \times 10^{-3}$, and $P_{\mu} = |\mathbf{P}_{\mu}|$ is the degree of muon polarization. $\hat{\zeta}$ is the direction in which a perfect polarization-sensitive electron detector is most sensitive. The isotropic part of the spectrum, $F_{IS}(x)$, the anisotropic part $F_{AS}(x)$, and the electron polarization, $P_e(x, \vartheta)$, may be parameterized by the Michel parameter ρ [1], by η [9], by ξ and δ [3, 10], etc. These are bilinear combinations of the coupling constants $g_{\varepsilon\mu}^{\gamma}$, which occur in the matrix element (given below).

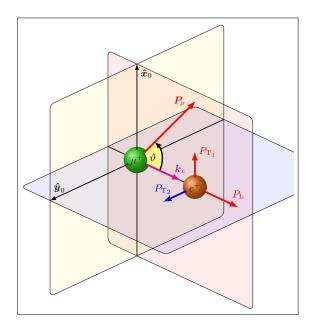


Figure 6.1: Definition of the observables in polarized muon decay: muon polarization P_{μ} , positron momentum k_e , longitudinal positron polarization $P_{\rm L}$, transverse positron polarization $(P_{\rm T_1}, P_{\rm T_2})$ and angle of emission ϑ (relative to P_{μ}). Time reversal invariance is violated if $P_{\rm T_2} \neq 0$. From [11].

If the masses of the neutrinos as well as x_0 are neglected, the energy and angular distribution of the electron in the rest frame of a muon (μ^{\pm}) measured by a polarization insensitive detector is given by

$$\frac{\mathrm{d}^2 \Gamma}{\mathrm{d}x \, \mathrm{d}\cos\vartheta} \sim x^2 \cdot \left\{ 3(1-x) + \frac{2\rho}{3} (4x-3) + 3\eta x_0 (1-x)/x \right.$$

$$\pm P_\mu \cdot \xi \cdot \cos\vartheta \left[1 - x + \frac{2\delta}{3} (4x-3) \right] \right\}$$
(6.6)

Here, ϑ is the angle between the electron momentum and the muon spin, and $x \equiv 2E_e/m_\mu$. For the Standard-Model coupling, we obtain $\rho = \xi \delta = 3/4$, $\xi = 1$, $\eta = 0$ and the differential decay rate is

$$\frac{\mathrm{d}^{2}\Gamma}{\mathrm{d}x\,\mathrm{d}\cos\vartheta} = \frac{G_{\mathrm{F}}^{2}m_{\mu}^{5}}{192\pi^{3}} \left[3 - 2x \pm P_{\mu}\cos\vartheta(2x - 1) \right] x^{2} \tag{6.7}$$

The coefficient in front of the square bracket is the total decay rate.

The observables in the decay of polarized muons are shown in Figure 6.1. We have defined a right-handed coordinate system with

$$\hat{\mathbf{z}} = \frac{\mathbf{k}_e}{|\mathbf{k}_e|}, \quad \hat{\mathbf{y}} = \frac{\mathbf{k}_e \times \mathbf{P}_{\mu}}{|\mathbf{k}_e \times \mathbf{P}_{\mu}|}, \quad \hat{\mathbf{x}} = \hat{\mathbf{y}} \times \hat{\mathbf{z}}$$
(6.8)

Here, k_e is the momentum vector of the electron, while $P_{\rm L}$ designates the longitudinal polarization, $P_{\rm T_1}$ the transverse component of P_e lying in the plane defined by k_e and P_{μ} , and $P_{\rm T_2}$ is the component perpendicular to that plane. $P_{\rm T_2} \neq 0$ signals violation of time-reversal

80 symmetry. These polarization components are

$$P_{\mathrm{T_{1}}}(x,\vartheta) = \frac{P_{\mu}\sin\vartheta \cdot F_{\mathrm{T_{1}}}(x)}{F_{\mathrm{IS}}(x) \pm P_{\mu}\cos\vartheta \cdot F_{\mathrm{AS}}(x)}$$
(6.9)

$$P_{\text{T}_2}(x,\vartheta) = \frac{P_{\mu}\sin\vartheta \cdot F_{\text{T}_2}(x)}{F_{\text{IS}}(x) \pm P_{\mu}\cos\vartheta \cdot F_{\text{AS}}(x)}$$
(6.10)

$$P_{\rm L}(x,\vartheta) = \frac{\pm F_{\rm IP}(x) + P_{\mu}\cos\vartheta \cdot F_{\rm AP}(x)}{F_{\rm IS}(x) \pm P_{\mu}\cos\vartheta \cdot F_{\rm AS}(x)}.$$
 (6.11)

If only the neutrino masses are neglected, and if the e^{\pm} polarization is detected, then the functions in (6.5) can be decomposed as [12]

$$F_{\nu}(x) = F_{\nu}^{V-A}(x) + G_{\nu}(x), \tag{6.12}$$

where $G_{\nu}(x) \equiv 0$ for $g_{LL}^V = 1$ ("V - A"). Physics beyond the Standard Model would thus be contained *exclusively* in the $G_{\nu}(x)$. The index ν stands for IS (isotropic part of the spectrum), AS (anisotropic part of the spectrum), T_1 (transverse polarization P_{T_1}), T_2 (transverse polarization P_{T_2}), IP (isotropic part of the longitudinal polarization) and AP (anisotropic part of the longitudinal polarization). The $F_{\nu}^{V-A}(x)$ do not depend on specific decay parameters:

$$F_{\rm IS}^{V-A}(x) = \frac{1}{6} \left\{ -2x^2 + 3x - x_0^2 \right\} \tag{6.13a}$$

$$F_{AS}^{V-A}(x) = \frac{1}{6} \left(x^2 - x_0^2 \right)^{1/2} \left\{ 2x - 2 + \left(1 - x_0^2 \right)^{1/2} \right\}$$
 (6.13b)

$$F_{T_1}^{V-A}(x) = -\frac{1}{6}/(1-x)x_0 \tag{6.13c}$$

$$F_{\mathrm{T}_2}^{V-A}(x) = 0$$
 (6.13d)

$$F_{\rm IP}^{V-A}(x) = \frac{1}{6} \left(x^2 - x_0^2 \right)^{1/2} \left\{ -2x + 2 + \left(1 - x_0^2 \right)^{1/2} \right\}$$
 (6.13e)

$$F_{\rm AP}^{V-A}(x) = \frac{1}{6} \left\{ -2x^2 - x - x_0^2 \right\} \tag{6.13f}$$

The functions $G_{\nu}(x)$ depend on the decay parameters $\rho, \xi'', \xi', \xi, \delta, \eta, \eta'', \alpha'/A, \beta'/A$, where $\eta = (\alpha - 2\beta)/A$ and $\eta'' = (3\alpha + 2\beta)/A$:

$$G_{\rm IS}(x) = \frac{1}{9} \left\{ 2\left(\rho - \frac{3}{4}\right) \left(4x^2 - 3x - x_0^2\right) + 9\eta(1 - x)x_0 \right\}$$
 (6.14a)

$$G_{AS}(x) = \frac{1}{9} (x^2 - x_0^2)^{1/2} \{3(\xi - 1)(1 - x)\}$$

$$+2\left(\xi\delta - \frac{3}{4}\right)\left(4x - 4 + \left(1 - x_0^2\right)^{1/2}\right)\right\} \tag{6.14b}$$

$$G_{\text{T}_1}(x) = \frac{1}{12} \left\{ -2 \left[(\xi'' - 1) + 12 \left(\rho - \frac{3}{4} \right) \right] (1 - x) x_0 \right\}$$

$$-3\eta(x^2-x_0^2)+\eta''(-3x^2+4x-x_0^2)$$
 (6.14c)

$$G_{\text{T}_2}(x) = \frac{1}{3} \left(x^2 - x_0^2 \right)^{1/2} \left\{ 3 \frac{\alpha'}{A} (1 - x) + 2 \frac{\beta'}{A} \left(1 - x_0^2 \right)^{1/2} \right\}$$
 (6.14d)

$$G_{\rm IP}(x) = \frac{1}{54} \left(x^2 - x_0^2 \right)^{1/2} \left\{ 9(\xi' - 1) \left[-2x + 2 + \left(1 - x_0^2 \right)^{1/2} \right] \right\}$$

$$+4\xi \left(\delta - \frac{3}{4}\right) \left[4x - 4 + \left(1 - x_0^2\right)^{1/2}\right]$$
 (6.14e)

$$G_{AP}(x) = \frac{1}{6} \left\{ (\xi'' - 1) \left(2a^2 - x - x_0^2 \right) + 4 \left(\rho - \frac{3}{4} \right) \left(4x^2 - 3x - x_0^2 \right) + 2\eta'' (1 - x) x_0 \right\}$$

$$(6.14f)$$

Several of the decay parameters $\{\rho, \xi, \xi', \xi'', \delta, \eta, \eta'', \alpha/A, \beta/A, \alpha'/A, \beta'/A\}$, which are not all independent, have been measured in the past. Past experiments have also been analyzed

using the parameters a, b, c, a', b', c', a/A, β/A , α'/A , β'/A (and $\eta = (\alpha - 2\beta)/2A$), as defined by Kinoshita and Sirlin [3, 10]. They serve as a model-independent summary of all possible measurements on the decay electron (see Listings below). The relations between the two sets of parameters are

$$\rho - \frac{3}{4} = \frac{3}{4}(-a + 2c)/A \tag{6.15}$$

$$\eta = (\alpha - 2\beta)/A \tag{6.16}$$

$$\eta'' = (3\alpha + 2\beta)/A \tag{6.17}$$

$$\delta - \frac{3}{4} = \frac{9}{4} \frac{\left(a' - 2c'\right)/A}{1 - \left[a + 3a' + 4(b + b') + 6c - 14c'\right]/A} \tag{6.18}$$

$$1 - \xi \frac{\delta}{\rho} = 4 \frac{\left[\left(b + b' \right) + 2 \left(c - c' \right) \right] / A}{1 - (a - 2c) / A}$$
 (6.19)

$$1 - \xi' = \left[(a + a') + 4(b + b') + 6(c + c') \right] / A \tag{6.20}$$

$$1 - \xi'' = (-2a + 20c)/A \tag{6.21}$$

96 where

$$A = a + 4b + 6c (6.22)$$

The ten complex amplitudes $g_{\varepsilon\mu}^{\gamma}$ (g_{RR}^{T} and g_{LL}^{T} are identically zero) and G_{F} constitute 20 independent (real) parameters to be determined by experiment. The Standard Model interaction corresponds to one single amplitude g_{LL}^{V} being unity and all the others being zero.

100 6.4 Lorentz Structure

The nine parameters $\{\rho, \xi, \xi', \xi'', \delta, \eta, \eta'', \alpha'/A, \beta'/A\}$ describing the electron spectrum, decay asymmetry and polarization vector can be represented [3] by the intermediate quantities $\{a, \alpha', \alpha, \alpha', b, b', \beta, \beta', c, c'\}$, whose values are known from experiment [13]. They are all real, bilinear combinations of the coupling constants:

$$a = 16(|g_{RL}^V|^2 + |g_{LR}^V|^2) + |g_{RL}^S + 6g_{RL}^T|^2 + |g_{LR}^S + 6g_{LR}^T|^2$$
(6.23a)

$$a' = 16(|g_{RL}^V|^2 - |g_{LR}^V|^2) + |g_{RL}^S + 6g_{RL}^T|^2 - |g_{LR}^S + 6g_{LR}^T|^2$$
(6.23b)

$$\alpha = 8Re \left\{ g_{LR}^{V} (g_{RL}^{S*} + 6g_{RL}^{T*}) + g_{RL}^{V} (g_{LR}^{S*} + 6g_{LR}^{T*}) \right\}$$
(6.23c)

$$\alpha' = 8Im \left\{ g_{IR}^{V} (g_{RI}^{S*} + 6g_{RI}^{T*}) - g_{RI}^{V} (g_{IR}^{S*} + 6g_{IR}^{T*}) \right\}$$
(6.23d)

$$b = 4(|g_{RR}^V|^2 + |g_{LL}^V|^2) + |g_{RR}^S|^2 + |g_{LL}^S|^2$$
(6.23e)

$$b' = 4(|g_{RR}^V|^2 - |g_{LL}^V|^2) + |g_{RR}^S|^2 - |g_{LL}^S|^2$$
(6.23f)

$$\beta = -4Re\{g_{RR}^V g_{LL}^{S*} + g_{LL}^V g_{RR}^{S*}\}$$
 (6.23g)

$$\beta' = 4Im\{g_{RR}^V g_{LL}^{S*} - g_{LL}^V g_{RR}^{S*}\}$$
(6.23h)

$$c = \frac{1}{2} \{ |g_{RL}^S - 2g_{RL}^T|^2 + |g_{LR}^S - 2g_{LR}^T|^2 \}$$
 (6.23i)

$$c' = \frac{1}{2} \{ |g_{RL}^S - 2g_{RL}^T|^2 - |g_{LR}^S - 2g_{LR}^T|^2 \}$$
(6.23j)

From (6.23a) to (6.23j) it can be seen that these quantities are not completely independent. The transformation from the 20-dimensional space of the complex $g_{\varepsilon\mu}^{\gamma}$ to the 10-dimensional space of the $\{a, \ldots, c'\}$ leads to the following constraints [14]:

$$a \ge 0$$
 $a^2 \ge a^2 + \alpha^2 + \alpha^2$ (6.24)

$$b \ge 0$$
 $b^2 \ge b'^2 + \beta^2 + \beta'^2$ (6.25)

$$c \ge 0 \qquad \qquad c^2 \ge c^2 \tag{6.26}$$

These constraints are very important for any general analysis of muon decay, as they strongly influence the final errors of the quantities they relate.

The precise measurement of individual decay parameters alone generally does not give conclusive information about the decay interaction due to the many different couplings and the interference terms between them. A good example for this is the famous Michel parameter ϱ . A precise measurement yielding the V-A value of 3/4 by no means establishes the V-A interaction. In fact any interaction consisting of an arbitrary combination of g_{LL}^S , g_{RR}^S , g_{RR}^S , g_{RR}^S , g_{RR}^V and g_{LL}^V will yield exactly $\varrho=\frac{3}{4}$. This can be seen if we write ϱ in the form [15]

$$\varrho - \frac{3}{4} = -\frac{3}{4} \{ |g_{LR}^V|^2 + |g_{RL}^V|^2 + 2(|g_{LR}^T|^2 + |g_{RL}^T|^2) - Re(g_{LR}^S g_{LR}^{T*} + g_{RL}^S g_{RL}^{T*}) \}$$
 (6.27)

For $\varrho = 3/4$ and $g_{LR}^T = g_{RL}^T = 0$ (no tensor interaction) we find $g_{LR}^V = g_{RL}^V = 0$, with all the remaining six couplings being arbitrary!

The magnitude of the decay interaction is contained in the Fermi coupling constant G_F .

Thus the $g_{\mu\nu}^{\gamma}$ may be normalized, dimensionless coupling constants, resulting in

$$A \equiv a + 4b + 6c = 16 \tag{6.28}$$

120 This is equivalent to

$$Q_{RR} + Q_{LR} + Q_{RL} + Q_{LL} = 1, (6.29)$$

121 where

108

109

111

$$Q_{RR} = \frac{1}{4} |g_{RR}^S|^2 + |g_{RR}^V|^2 \tag{6.30}$$

$$Q_{RL} = \frac{1}{4} |g_{RL}^S|^2 + |g_{RL}^V|^2 + 3|g_{RL}^T|^2$$
(6.31)

$$Q_{LR} = \frac{1}{4}|g_{LR}^S|^2 + |g_{LR}^V|^2 + 3|g_{LR}^T|^2$$
(6.32)

$$Q_{LL} = \frac{1}{4} |g_{LL}^S|^2 + |g_{LL}^V|^2 \tag{6.33}$$

We note that $0 \le Q_{\varepsilon\mu} \le 1$ and $\sum_{\varepsilon\mu} Q_{\varepsilon\mu} = 1$. $Q_{\varepsilon\mu}$ is then the probability for the decay of a muon of handedness μ into an electron of handedness ε . The main point is now that the $Q_{\varepsilon\mu}$ can be expressed by the known quantities $\{a, \ldots, c'\}$ [7]:

$$Q_{RR} = 2(b+b')/A (6.34)$$

$$Q_{RL} = [(a - a') + 6(c - c')]/(2A)$$
(6.35)

$$Q_{LR} = [(a+a') + 6(c+c')]/(2A)$$
(6.36)

$$Q_{LL} = 2(b - b')/A (6.37)$$

In the Standard Model, $Q_{LL}=1$ and the others are zero. The existing measurements show that the three probabilities Q_{RR} , Q_{LR} and Q_{LL} are zero, within errors. This gives upper limits to the absolute values of eight of the ten complex coupling constants. Furthermore, we find that Q_{LL} is bounded by a lower limit which shows that both muon and electron are left-handed. It can be seen from (6.33), however, that the data from the measurements of the muon and the electron do not allow one to distinguish a vector (g_{LL}^V) from a scalar (g_{LL}^S) interaction. This type of ambiguity has been noted before in the context of a different Hamiltonian [16,17] and electron-neutrino correlation measurements (not performed up to date) have been proposed. The total rate S, normalized to the rate predicted by V-A for the reaction $v_{\mu}+e^{-} \rightarrow \mu^{-}+v_{e}$ with v_{μ} of negative helicity, has been found to be close to 1 [17,18]. S effectively depends only on those five coupling constants g_{LL}^V , g_{RL}^V , g_{LR}^S , g_{LR}^T and g_{RR}^S that describe interactions with left-handed v_{μ} . The four latter coupling constants are found to be small. One thus obtains [7]

$$S = |g_{LL}^V|^2 (6.38)$$

which yields a *lower* limit for $|g_{LL}^V|$, and through the normalisation requirement (6.29) an upper limit for the remaining $|g_{LL}^S|$:

$$|g_{IJ}^S| < 2\sqrt{1-S} \tag{6.39}$$

Thus the weak interaction has been completely determined for muon decay using only data from this purely leptonic interaction.

141 6.5 Experiments

6.5.1 Longitudinal Positron Polarization

The measurement of the longitudinal polarization $P_{\rm L}$ of the electrons from the decay of polarized or unpolarized muons allows the determination of the parameters ξ' and ξ'' , as can be seen from (6.11), (6.12), (6.14e) and (6.14f). The parameter ξ' is of special interest. In terms of the coupling constants $g_{\varepsilon\mu}^{\gamma}$ we have

$$1 - \xi' = \frac{1}{2} \left\{ 4 \cdot \left(|g_{RR}^V|^2 + |g_{RL}^V|^2 \right) + \left(|g_{RR}^S|^2 + |g_{RL}^S|^2 \right) + 12 \cdot |g_{RL}^T|^2 \right\}$$

$$= 2(Q_{RR} + Q_{RL}) \equiv 2Q_R^e, \tag{6.40}$$

where Q_R^e is the probability of the decay of a muon with chirality μ into an electron with chirality ε . Note that (6.40) is a sum of absolute squares where only coupling constants with $\varepsilon = R$ appear. A deviation of ξ' from 1 would require the existence of a coupling with the right-handed components of the electron, i.e. at least one $g_{R\mu}^{\gamma} \neq 0$. Conversely, a measurement with the result $\xi' = 1$ would prove that the coupling acts exclusively on the left-handed component of the electron.

To determine ξ' , the longitudinal polarization $P_{\rm L}$ of the electrons from unpolarized muons has been measured. For the purpose of illustration, we neglect the electron mass m_e and use the experimentally well confirmed values $\varrho = \delta = \frac{3}{4}$ and obtain from (6.11)

$$\xi' = P_{\mathcal{L}} \tag{6.41}$$

The measurement of the electron's longitudinal polarization $P_{\rm L}$ consists of a comparison with the spin polarization of the electrons contained in a piece of saturated ferromagnetic material [19–21]. The comparison is done by scattering the decay electrons from the electrons of a ferromagnet, using the fact that relativistic electron-electron scattering most often occurs when the two spins have opposite directions.

The experiment was performed at the π E1 beam line at SIN. A schematic view of the apparatus is shown in Figure 6.2. The 150-MeV/c π^+ beam was stopped in an oak target, where the π^+ decay resulted in an unpolarized sample of μ^+ within the oak target. Positrons from muon decay crossed a magnetised iron foil, where they could annihilate in flight with polarized electrons (ANN), $e^+e^- \to \gamma\gamma$, or scatter elastically: Bhabha-scattering BHA), $e^+e^- \to e^+e^-$. Both reactions have high analysing powers up to 90%. The electron polarization in the iron foil was $(54.44 \pm 0.56) \times 10^{-3}$. The final result of this experiment is [14]

$$\langle |P_{\rm L}| \rangle = 0.998 \pm 0.042 \tag{6.42}$$

From the resulting error of ξ' , which is dominated by the error of $\langle |P_L| \rangle$, upper limits for all couplings of right-handed electrons to muons (of any handedness) $g_{R\mu}^{\gamma}$, $\mu=R,L$, follow, in principle, from (6.40). Improved values of these limits are obtained for $|g_{RL}^V|$ and $|g_{RL}^S| + 6g_{RL}^T|$ by also considering

$$B_{RL} = \frac{1}{16} |g_{RL}^S + 6g_{RL}^T|^2 + |g_{RL}^V|^2 = \frac{1}{24} (a + a')$$
(6.43)

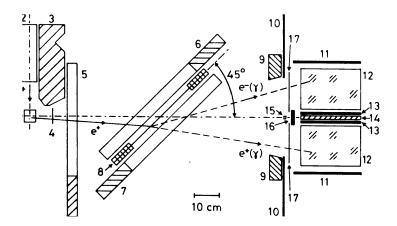


Figure 6.2: Schematic top view of the apparatus used for the measurement of $P_{\rm L}$. A typical event is shown for either ANN or BHA. The experimental arrangement: (1) oak stopping target; (2) Be-CH₂ moderator; (3) shielding; (4) timing counter; (5), (6), and (7) multiwire proportional chambers labeled in the text WC₁, WC₂, and WC₃, respectively); and (8) magnet with iron foil. The total-absorption spectrometer is symmetric to the central axis. It consists of (12) four NaI detectors (only the upper pair is shown); (9) square Pb collimator; (10) square-aperture anticoincidence counter; (15) Am-Be calibration source; (17) four electron-identification counters; (16) vertical anticoincidence counter and monitor; (11) and (13) vertical anticoincidence counters; 14) vertical Fe-Pb photon converters. Not shown are the horizontal counterparts of (11), (13), (14) and (16).

The parameter ξ'' in μ^+ decay has been determined from a measurement of $P_L(x,\vartheta)$ as a function of the reduced energy x and the angle ϑ between the muon spin and the positron momentum [14]. The precision of the measured combination $(\xi'' - \xi \xi')/\xi = -0.35 \pm 0.33$ does, however, not lead to better constraints of the couplings. With a new dedicated setup this value was considerably improved to [22]

$$\xi'' = 0.981 \pm 0.045_{\text{stat}} \pm 0.003_{\text{syst}} \tag{6.44}$$

6.5.2 Transverse Positron Polarization

Transverse electron polarization $P_T = (P_{T_1}, P_{T_2})$ is defined in Figure 6.1 and (6.9) and (6.10). Independent of any assumption about the mechanism of muon decay or even the nature of the two unobserved neutral particles, time reversal invariance (disregarding the negligible final state interactions) requires $P_{T_2} = 0$.

The measurement of P_T as a function of energy yields a determination of the parameters η , η'' , α/A and α'/A (see (6.16), (6.17), (6.23d) and (6.23h)). η is of special interest. η , together with the Michel parameter ϱ , determines the shape of the (isotropic) positron energy spectrum. However, it is difficult to deduce its value from a spectrum measurement, as its influence is suppressed by a factor $x_0 \approx 10^{-2}$. On the other hand, a precise value is needed for a precise determination of ϱ , as η and ϱ are statistically highly correlated. In (6.14c) for P_{T_1} , η arises without a suppression factor. It is interesting to note that P_{T_1} does not vanish in the Standard Model interaction, as can be seen from (6.9), and it may take sizeable values ($|P_{T_1}| \leq 1/3$) for positron energies of a few MeV.

192

193

194

196

197

198

199

200

201

203

204

205

206

207

208

209

211

212

213

214

215

217

218

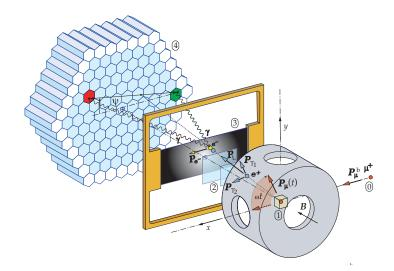


Figure 6.3: Schematic view of the experimental setup for the measurement of P_T . **0**: Burst of polarized muons (angular frequency ω , polarization $P_{\mu}^{\rm b}$). **1**: Be stop target and precession field B. **2**: Two plastic scintillation counters selecting decay positrons **3**: Magnetized Vacoflux $50^{\rm TM}$ foil serving as a polarization analyzer. **4**: Array of 127 BGO scintillators to detect the two γ 's from e^+ annihilation-in-flight. From [23].

The experiment was performed with basically the same setup used for measuring the longitudinal polarization. It also uses a comparison with the spin polarized electrons in a ferromagnetic foil from annihilation in flight $e^+e^- \to \gamma\gamma$. It is based on the fact that the photons from the annihilation of a relativistic, transversely polarized positron electron pair are preferentially emitted in the plane defined by the particle line-of-flight k_{e^+} and the bisector b between the (transverse) polarization directions p_T and p_{e^-} .

The results of a general, unrestricted analysis of the data are an improved value for $\eta=(11\pm85)\times10^{-3}$ and the first results for $\eta''=(48\pm125)\times10^{-3}$ and the T-violating parameters $\alpha'=(-47\pm52)\times10^{-3}$ and $\beta'=(17\pm18)\times10^{-3}$ [13].

An improved experiment, where all the major parts of the previous experiment have been replaced by newly designed equipment to increase the event rate and reduce the systematic errors, has been described in detail elsewhere [25]. The four NaI detectors were replaced by an array of 127 BGO detectors (see Figure 6.3). A longitudinally polarized μ^+ beam ($P_{\mu}^{\rm b} = 91 \,\%$) enters a beryllium stop target with bunches every 19.75 ns. The polarization $P_{\mu}(t)$ of the stopped muons precesses in a homogeneous magnetic field ($B = 373.6 \pm 0.4$ mT) with the same angular frequency ω as the accelerator radio frequency. This ensures that $P_{\mu}(t) \parallel P_{\mu}^{b}$ for each newly arriving μ^+ bunch. Because of the burst width of 3.9 ns (FWHM) the polarization $P_{\mu}(0)$ of the stopped μ^{+} is reduced to $(82\pm2)\%$. A system of drift chambers (not shown) and two thin plastic scintillator counters T_0 and T_1 select decay e^+ 's emitted in the direction of B. A 1-mm-thick magnetized Vacoflux 50TM foil (49% Fe, 49% Co, 2%V) in the central region with its polarized e^- are selected by an array of 91 interior $Bi_4Ge_3O_{12}$ (BGO) crystals with plastic veto counters in front of them to reject charged particles. The outer layer of 36 BGOs assists in an efficient collection of the deposited energy. Valid events are selected by using the correlation between the γ energies and their opening angle. The intensity distribution of the two γ 's has roughly the shape of the figure eight with a maximum in the direction of the bisector of $P_T(t)$ and the e^- polarization P_{e^-} [11, 24]. The precession of $P_u(t)$ implies a precession of $P_{
m T}(t)$, while P_{e^-} remains constant in time. Thus the intensity distribution of the γ 's also precesses with frequency ω . For any given pair ij of BGO detectors we ideally expect

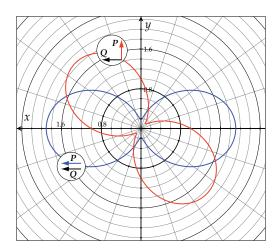


Figure 6.4: Intensity distributions of the annihilation photons at $E_3 = E_4 = 50 \, m_e$ for parallel spins (e^- : $\mathbf{Q} = 1$, e^+ : $\mathbf{P}_{\rm T} = 1$) and for perpendicular spins. The maximum of the intensity lies on the bisector of the angle ωt between the two spins. Thus the "figure of eight" moves with angular frequency $\omega/2$. For a fixed detector pair at azimuthal angle ψ the time dependence is still given by the angular frequency ω due to the two symmetric lobes of the "figure of eight". From [11, 24].

a signal for the normalized annihilation rate $N_{ii}(t)$ in the form

$$N_{ij}(t) = 1 + a_{ij}\cos(\omega t + \delta_0) + b_{ij}\sin(\omega t + \delta_0),$$
 (6.45)

where t denotes the time the e^+ traverses counter T_0 and δ_0 an instrumental phase common to all time spectra. The events are contained in a time window of 39.5 ns total width, corresponding to two periods of the accelerator RF. The Fourier coefficients a_{ij} and b_{ij} contain the complete information of the transverse positron polarization. The analyzing power for annihilation in flight is large in most of the kinematic regions of the experiment. Figure 6.5 shows, as an example, the contour lines for the transverse analyzing power A_x (in %) as a function of the sum $u=(E_3+E_4)/m_e$ and the difference $v=(E_3-E_4)/m_e$ of the normalized photon energies E_3 and E_4 .

Due to the finite acceptance solid angle for events, the rate of ANN events also varies with the frequency ω because of a small muon spin rotation (μ SR) decay asymmetry modulated by the precessing $P_{\mu}(t)$. By adding or subtracting the Fourier coefficients of appropriate pairs ij and i'j', it was possible to derive either the μ SR - or the P_{T} signal, respectively. The μ SR signal is essential for the experiment, as it allows the decomposition of the vector P_{T} into its components (P_{T_1}, P_{T_2}), since P_{T_1} lies in the plane of k_{e^+} and $P_{\mu}(t)$ and P_{T_2} perpendicular to that plane (see Figure 6.1).

Table 6.1 shows the results of the general and of a restricted analysis [23]. The average polarization components $\langle P_{T_1} \rangle$ and $\langle P_{T_2} \rangle$ have been calculated from the values of η , η'' , and α'/A , β'/A , respectively. Based on the most general 4-fermion contact interaction ("general analysis") the parameter η is given by [12]

$$\eta = \frac{1}{2} Re \left\{ g_{LL}^V g_{RR}^{S*} + g_{RR}^V g_{LL}^{S*} + g_{LR}^V \left(g_{RL}^{S*} + 6 g_{RL}^{T*} \right) + g_{RL}^V \left(g_{LR}^{S*} + 6 g_{LR}^{T*} \right) \right\}$$
(6.46)

With $g_{LL}^V \approx 1$, and all other $g_{\varepsilon\mu}^{\gamma} \approx 0$ [7], one can simplify (6.46) considerably by neglecting all terms quadratic in non-standard couplings. This amounts to assuming one additional coupling

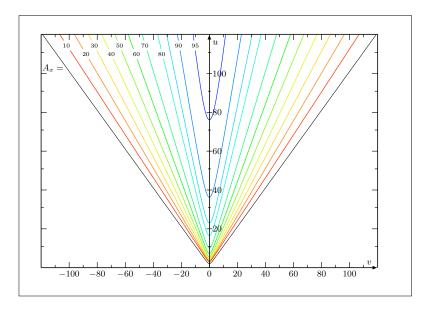


Figure 6.5: Contour lines for the transverse analyzing power A_x (in %) as a function of the sum $u = (E_3 + E_4)/m_e$ and the difference $v = (E_3 - E_4)/m_e$ of the normalized photon energies E_3 and E_4 . The outermost line is the kinematic boundary. From [11].

beyond V-A. Then only two independent parameters remain ("restricted analysis"):

$$\eta = \frac{1}{2} Re\{g_{RR}^S\}, \quad \beta'/A = -\frac{1}{4} Im\{g_{RR}^S\}$$
(6.47)

Here, g_{RR}^S is a scalar coupling with right-handed μ and e.

The Fermi coupling constant G_F is generally derived assuming an exclusive V-A interaction, which amounts to setting $\eta=0$. However, G_F depends on η [2, 12]:

$$G_{\rm F} \approx G_{\rm F}^{V-A} \cdot \left(1 - 2\eta \frac{m_e}{m_\mu}\right),$$
 (6.48)

where m_e/m_μ is the mass ratio of electron and muon. Taking η into account increases the relative error $\Delta G_{\rm F}/G_{\rm F}$ from 9×10^{-6} to 360×10^{-6} (general analysis) resp. to 68×10^{-6} (restricted analysis).

Note that the results on α'/A , β'/A (and deduced from these, $\langle P_{T_2} \rangle$ and Im $\{g_{RR}^S\}$) are the only experimental data sensitive to the violation of time reversal invariance (TRI) for a purely leptonic *reaction*. In contrast to the violation of TRI in the neutral kaon system [26], a T-odd observable in muon decay would be due to an interference between two couplings with different phase angles and thus be an unambiguous signal of new physics beyond the Standard Model.

6.5.3 Electron Decay Asymmetry

The measurement of the electron decay asymmetry, A(x), from polarized muons [27], determines how strongly the chiral components (L,R) of the muon take part in the interaction. This has been used to search for right-handed currents and other muon decay modes outside the Standard Model.

If the combination

243

244

248

249

250

251

253

254

255

256

258

259

$$\frac{1}{18}(9+3\xi-16\cdot\xi\cdot\delta) = \frac{1}{4}|g_{RR}^S|^2 + \frac{1}{4}|g_{LR}^S|^2 + |g_{RR}^V|^2 + |g_{LR}^V|^2 + 3|g_{LR}^T|^2
\equiv Q_{RR} + Q_{LR} \equiv Q_R^\mu$$
(6.49)

267

	V-A	General analysis		Restricted analysis
η	0	$71 \pm 37 \pm 37$	£ 5	$-2.1 \pm 7.0 \pm 1.0$
$\eta^{\prime\prime}$	0	$105 \pm 52 \pm $	⊦ 6	$\equiv -\eta$
α'/A	0	$-3.4 \pm 21.3 \pm$	Ŀ 4.9	≡ 0
β'/A	0	$-0.5 \pm 7.8 \pm$	± 1.8	$-1.3 \pm 3.5 \pm 0.6$
$ ho_{\eta\eta''}$		946		_
$ ho_{lpha'eta'}$		-893		_
$\chi^2/\text{d.o.f.}$		46.2/33		50.3/35
Re $\{g_{RR}^S\}$	0	_		$-4.2 \pm 14.0 \pm 2.0$
$\operatorname{Im}\ \{g_{RR}^S\}$	0	_		$5.2 \pm 14.0 \pm 2.4$
$\langle P_{\mathrm{T}_1} angle$	-3	$6.3 \pm 7.7 \pm$	£ 3.4	
$\langle P_{\mathrm{T}_2} \rangle$	0	$-3.7 \pm 7.7 \pm$	± 3.4	

Table 6.1: V-A values and experimental results. All values, except $\chi^2/\text{d.o.f.}$, in units of 10^{-3} . The correlation coefficients ρ_{ij} are all compatible with zero except the two coefficients listed. The errors are statistical and systematic.

has a value different from zero, then a coupling to the right-handed component of the muon has to exist, i.e. at least one $g_{\varepsilon R}^{\gamma} \neq 0$. Conversely, if $Q_R^{\mu} = 0$, then the coupling acts exclusively on the left-handed muon.

The distribution of the flight direction of the positrons (electrons) is given by (6.5) with $P_e = 0$ as

$$\frac{\mathrm{d}^2 \Gamma}{\mathrm{d}x \, \mathrm{d} \cos \vartheta} \equiv w(x, \vartheta) \sim \left\{ F_{\mathrm{IS}}(x) \pm P_{\mu} \cos \vartheta F_{\mathrm{AS}}(x) \right\} \tag{6.50}$$

This depends on the reduced energy, x, the angle ϑ between the muon polarization and the positron momentum as chosen by the detector, and on the degree of polarization $P_{\mu} > 0$. The asymmetry

$$A(x) \equiv \frac{w(x,0) - w(x,\pi)}{w(x,0) + w(x,\pi)} = P_{\mu} \cdot \frac{F_{IS}(x)}{F_{AS}(x)}$$
(6.51)

depends on the parameters ϱ , η , ξ and $\xi\delta$ (see (6.13a), (6.13b), (6.14a) and (6.14b)).

The distributions of the flight directions of the positrons (electrons) as seen by an apparatus that is equally sensitive to positrons of all energies is given by

$$\frac{\mathrm{d}\Gamma}{\mathrm{d}\cos\vartheta} \sim \int_{x_0}^{1} \mathrm{d}x \cdot \sqrt{x^2 - x_0^2} \cdot F_{\mathrm{IS}}(x) \pm P_{\mu}\cos\vartheta \cdot \int_{x_0}^{1} \mathrm{d}x \cdot \sqrt{x^2 - x_0^2} \cdot F_{\mathrm{AS}}(x)$$

$$\sim (1 \pm \mathcal{A}' \cdot \cos\vartheta) \tag{6.52}$$

The integral asymmetry, \mathcal{A}' , is proportional to $P_{\mu} \cdot \xi$ and depends on η in first order and on δ in second order of x_0 . Neglecting x_0 ($x_0 = 0$) one obtains

$$\mathcal{A}' = \frac{1}{3} \cdot P_{\mu} \cdot \xi \tag{6.53}$$

This allows the determination of ξ from an experiment using muons of known polarization. In the analysis, the knowledge of the values of other muon decay parameters is unimportant.

276

278

282

283

284

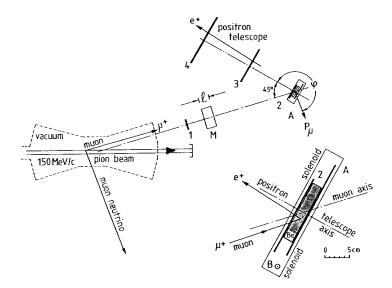


Figure 6.6: Muon Spin Rotation apparatus used to measure the integral asymmetry of the e^+ direction distribution following the decay of highly polarized muons. A parallel beam of monoenergetic (150 MeV/c) pions decays in flight in vacuum. Muons with energies within a well-determined interval are selected to stop in a beryllium plate, Be, employing a moderator of length ℓ . The original orientation of the muon polarization vector P_μ is thus defined. A rectangular solenoid produces a vertical magnetic field B=3 mT causing the polarization of the stopped muons to precess in the horizontal plane. This gives rise to a sinusoidal modulation of the exponential decrease of the positron rate. The amplitude of the modulation (\approx 1/3) is proportional to the quantity desired, $P_\mu \xi$. From [27].

Muon beams produced from pions decaying in flight in vacuum avoid Coulomb multiple scattering. The muon spin lies in the plane of the laboratory line of flight of the original pion, k_{π} , and and its decay muon, k_{μ} . It points inwards (towards k_{π}) for μ^+ and outwards for μ^- (see Figure 6.6). The transverse and longitudinal muon spin components, ζ_T and ζ_L with respect to the muon's laboratory line-of-flight are simply given by

$$\zeta_T = \frac{\sin \vartheta_{\mu}}{\sin \Theta_{\mu}}, \qquad \zeta_L = \mp \sqrt{1 - \zeta_T^2}, \qquad (6.54)$$

where the upper (lower) sign applies for the muon emitted with smaller (larger) momentum for the given angle of emission ϑ_μ , and where

 $artheta_{\mu}=$ laboratory angle between $oldsymbol{k}_{\pi}$ and $oldsymbol{k}_{\mu}$

 $\Theta_{\mu}=$ maximum laboratory angle by kinematics (Jacobian peak angle)

$$\sin\Theta_{\mu} = \left(m_{\pi}^2 + m_{\mu}^2\right)/(2m_{\pi}k_{\pi})$$

 k_{π} = pion beam momentum.

The selection of a small slice of muon energy in the laboratory in the vicinity of the Jacobian peak corresponds to a choice of a small range of neutrino directions and thus of a degree of polarization $P_{\mu} = G \cdot P_{\nu_{\mu}}$. The geometrical factor G, which also has been studied experimentally [28], is close to one (> 0.99), and it is known with an uncertainty of < 10^{-3} [27].

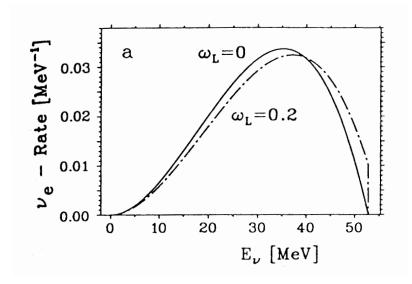


Figure 6.7: Normalized energy distributions of left-handed ν_e from the decay of unpolarized μ^+ . The spectrum shape parameter ω_L is the analog of the Michel parameter ϱ of the e^+ . For a pure V-A interaction ω_L is equal to zero. From [33].

To measure the decay asymmetry, the muons are stopped in a metal (Be, Al) immersed in a transverse magnetic field where the spins precess. Detectors track the muon and the decay positron momenta. The positron intensity has a time modulation corresponding to the decay asymmetry. It is fortunate that there are substances (Al, Cu, Ag, Au, bromoform) that barely influence the spin direction of muons inside them. The disappearance of muon polarization during slowing down [21, 29] and thermalisation [30], i.e. at earlier times compared to the muon precession time, mimics a smaller \mathcal{A}_{exp} . Depolarization at later times is seen in the data [31,32]. It can be accounted for by extrapolating the precession signal amplitude to time zero. The determination of the extrapolating-function parameters in the same experiment generally considerably reduces the statistical significance of the data due to their strong correlation with the signal. The relaxation time in pure metals at room temperature is often conveniently large compared to the muon lifetime.

Positron detectors with low energy thresholds are used for the measurement of $P_{\mu}\xi$. The result obtained from this experiment is [27]

$$P_{\mu}^{\pi}\xi = (1002.7 \pm 7.9_{\text{stat.}} \pm 3.0_{\text{syst.}}) \times 10^{-3}$$
 (6.55)

As ξ is not limited close to the measured value of $P_{\mu}\xi$, we cannot draw any specific conclusion on P_{μ} and ξ separately. In fact, $-3 \le \xi \le +3$. To isolate ξ from $P_{\mu}\xi$, one has to deduce P_{μ} from the measurement of $P_{\mu}\xi\delta/\varrho$ of [32].

6.6 Results for τ -lepton and neutrino physics

For muon decay, we have shown that a hamiltonian with parity-odd and -even terms is not well suited for the description of a fully parity-violating interaction. Thus we have extended the concept of the *chiral* hamiltonian to leptonic τ decays [34]. Assuming universality for leptonic τ decays sensitivities for the different τ decay constants can be derived.

For the complete determination of the interaction in muon decay, it was essential to have experimental proof that the helicity of left-handed v_{μ} is equal to -1. Previous measurements had yielded $h_{\tilde{\nu}_{\mu}} = (+990 \pm 160) \times 10^{-3}$ [35] and $h_{\nu_{\mu}} = (-1060 \pm 110) \times 10^{-3}$ [36]. It was then

REFERENCES REFERENCES

realized that the measurement of $P_{\mu}\xi\delta/\varrho$ in muon decay by Carr et al. [37] not only yields a new lower limit for a possible right-handed W_R boson, but is also suited to derive a vastly improved limit for the helicity of the v_{μ} [38]:

The normalized positron rate $d^2\Gamma/dx d\cos\theta$ at the spectrum end point can be written as

$$\frac{\mathrm{d}^2\Gamma}{\mathrm{d}x\,\mathrm{d}\cos\vartheta} = (1 + P_{\mu} \cdot (\xi\delta/\varrho) \cdot \cos\vartheta) \tag{6.56}$$

It is obvious that the factor $|P_{\mu}\xi\delta/\varrho| \leq 1$, since the rate cannot be negative. P_{μ} is the polarization of the muon from the decay $\pi^+ \to \mu^+ \nu_{\mu}$ and independent of the muon decay constant.

Therefore we find

$$|P_{\mu}| \le 1$$
 and $|\xi \delta/\varrho| \le 1$ (6.57)

On the other hand, from the measurement one gets a lower limit for the product [37]

$$P_{\mu}\xi\delta/\varrho > 995.9 \times 10^{-3} \quad (90 \,\text{\%CL})$$
 (6.58)

Since $P_{\mu} = -h_{\nu_{\mu}}$ we derive a lower limit for $|h_{\nu_{\mu}}|$ [38]:

$$|P_{\mu}| = |h_{\nu_{\mu}}| > 995.9 \times 10^{-3} \quad (90 \,\text{\%CL})$$
 (6.59)

It has also been realized that experiments that detect the v_e from the decay of unpolarized μ^+ by the reaction $^{12}\text{C}(v_e,e^-)^{12}\text{N}(\text{g.s.})$ not only determine the neutrino absorption cross section but also measure the v_e energy spectrum [33]. The energy spectrum can be described by the spectrum shape parameters ω_L and η_L for left-handed and ω_R and η_R for right-handed v_e . In contrast to the energy spectrum of the electrons it allows a new null-test of the standard model [33]. The right-handed v_e cannot be detected as they are sterile in matter. For the energy spectrum of the left-handed v_e one obtains

$$\frac{d\Gamma_L}{dy} = \frac{m_\mu^5 G_F^2}{16\pi^3} \cdot Q_L^{\nu_e} \cdot \{F_1(y) + \omega_L \cdot F_2(y) + \eta_L x_0 F_3(y)\}$$
 (6.60)

Here, ${\rm d}\Gamma/{\rm d}y$ is the probability of a left-handed ν_e to be emitted with the reduced energy $y=2E_{\nu}/m_{\mu}$. The functions $F_1(y)$, $F_2(y)$ and $F_3(y)$ are given in [33]. The probability $Q_L^{\nu_e}$ of the ν_e to be left-handed, the spectral shape parameter ω_L and the low energy parameter η_L are

$$Q_L^{\nu_e} = \frac{1}{4}|g_{RL}^S|^2 + \frac{1}{4}|g_{RR}^S|^2 + |g_{LL}^V|^2 + |g_{LR}^V|^2 + 3|g_{RL}^T|^2 = \frac{1}{2}\left(1 - P_{\nu_e}\right)$$
(6.61)

$$\omega_{L} = \frac{3}{4} \frac{\left\{ |g_{RR}^{S}|^{2} + 4|g_{LR}^{V}|^{2} + |g_{RL}^{S}|^{2} + 2g_{RL}^{T}|^{2} \right\}}{\left\{ |g_{RL}^{S}|^{2} + |g_{RR}^{S}|^{2} + 4|g_{LL}^{V}|^{2} + 4|g_{LR}^{V}|^{2} + 12|g_{RL}^{T}|^{2} \right\}}$$

$$(6.62)$$

$$\eta_L = 2 \frac{Re\left\{g_{LL}^V g_{RR}^{S*} + g_{LR}^V \left(g_{RL}^{S*} + 6g_{RL}^{T*}\right)\right\}}{\left\{|g_{RL}^S|^2 + |g_{RR}^S|^2 + 4|g_{LL}^V|^2 + 4|g_{LR}^V|^2 + 12|g_{RL}^T|^2\right\}},$$
(6.63)

where P_{ν_e} denotes the longitudinal polarization of the ν_e .

32 References

314

320

321

322

323

In I. Michel, Interaction between four half spin particles and the decay of the μ meson, Proc. Phys. Soc. **A63**, 514 (1950).

REFERENCES REFERENCES

- ³³⁵ [2] F. Scheck, *Muon physics*, Phys. Rept. **44**, 187 (1978).
- ³³⁶ [3] T. Kinoshita and A. Sirlin, *Polarization of electrons in muon decay with general parity* nonconserving interactions, Phys. Rev. **108**, 844 (1957).
- ³³⁸ [4] M. Fierz, Z. Physik **101**, 553 (1937).
- [5] F. Scheck, Leptons, Hadrons and Nuclei, North-Holland, Amsterdam (1983).
- ³⁴⁰ [6] K. Mursula and F. Scheck, *Analysis of leptonic charged weak interactions*, Nucl. Phys. **B253**, 189 (1985).
- W. Fetscher, H. J. Gerber and K. F. Johnson, Muon decay: Complete determination of the interaction and comparison with the standard model, Phys. Lett. **B173**, 102 (1986).
- [8] F. Scheck, *Electroweak and strong interactions: An introduction to theoretical particle physics*, Springer, Berlin (1996).
- ³⁴⁶ [9] C. Bouchiat and L. Michel, *Theory of \mu-meson decay with the hypothesis of nonconserving* of parity, Phys. Rev. **106**, 170 (1957).
- T. Kinoshita and A. Sirlin, *Muon decay with parity nonconserving interactions and radiative* corrections in the two-component theory, Phys. Rev. **107**, 593 (1957).
- 350 [11] W. Fetscher, Annihilation-in-flight of polarised positrons with polarised electrons as an analyser of the positron polarisation from muon decay, Eur. Phys. J. C **52**, 1 (2007), doi:10.1140/epjc/s10052-007-0384-6.
- [12] W. Fetscher and H. J. Gerber, in *Precision Tests of the Standard Electroweak Model*,
 chap. *Precision Tests in Muon and Tau Decays*, pp. 657–705, ed. P. Langacker, World
 Scientific, Singapore (1995).
- ³⁵⁶ [13] H. Burkard et al., Muon decay: Measurement of the transverse positron polarization and general analysis, Phys. Lett. **B160**, 343 (1985).
- ³⁵⁸ [14] H. Burkard et al., Muon decay: Measurement of the positron polarization and implications for the spectrum shape parameter eta, v-a and t invariance, Phys. Lett. **B150**, 242 (1985).
- [15] H.-J. Gerber, Lepton properties, International Europhysics Conference on High Energy
 Physics (1987).
- 362 [16] C. Jarlskog, Nucl. Phys. 75, 659 (1966).
- 563 [17] S. Mishra et al., Inverse Muon Decay, $v_{\mu}e \rightarrow \mu^{-}v_{e}$, at the Fermilab Tevatron, Phys. Lett. B **252**, 170 (1990), doi:10.1016/0370-2693(90)91099-W.
- In [18] D. Geiregat et al., A New measurement of the cross-section of the inverse muon decay reaction muon-neutrino $e^- \rightarrow mu^-$ electron-neutrino, Phys. Lett. B **247**, 131 (1990), doi:10.1016/0370-2693(90)91061-F.
- 368 [19] H. Toelhoek, Rev. Mod. Phys. 28, 277 (1956).
- 369 [20] J. DeRaad, Lester L. and Y. J. Ng, Electron Electron Scattering. 3. Helicity
 370 Cross-Sections for electron Electron Scattering, Phys. Rev. D 11, 1586 (1975),
 371 doi:10.1103/PhysRevD.11.1586.
- [21] G. Ford and C. Mullin, Scattering of Polarized Dirac Particles on Electrons, Phys. Rev. 108,
 477 (1957), doi:10.1103/PhysRev.108.477.

REFERENCES REFERENCES

[22] R. Prieels et al., Measurement of the parameter ξ'' in polarized muon decay and implications on exotic couplings of the leptonic weak interaction, Phys. Rev. D **90**(11), 112003 (2014), doi:10.1103/PhysRevD.90.112003, 1408.1472.

- N. Danneberg et al., Muon decay: Measurement of the transverse polarization of the decay positrons and its implications for the Fermi coupling constant and time reversal invariance, Phys. Rev. Lett. **94**, 021802 (2005), doi:10.1103/PhysRevLett.94.021802.
- ³⁸⁰ [24] F. Corriveau et al., Does the positron from muon decay have transverse polarization?, Phys. Lett. **B129**, 260 (1983).
- ³⁸² [25] I. C. Barnett *et al.*, An apparatus for the measurement of the transverse polarization of positrons from the decay of polarized muons, Nucl. Instrum. Meth. **A455**, 329 (2000).
- ³⁸⁴ [26] A. Angelopoulos et al., First direct observation of time-reversal non-invariance in the neu-³⁸⁵ tral kaon system, Phys. Lett. **B444**, 43 (1998).
- [27] I. Beltrami, H. Burkard, R. Von Dincklage, W. Fetscher, H. Gerber, K. Johnson, E. Pedroni, M. Salzmann and F. Scheck, *Muon Decay: Measurement of the Integral Asymmetry Parameter*, Phys. Lett. B 194, 326 (1987), doi:10.1016/0370-2693(87)90552-1.
- ³⁸⁹ [28] I. Beltrami et al., Measurement of the integral asymmetry in mu decay and implication for the wino mass, Helv. Phys. Acta **60**, 611 (1987).
- ³⁹¹ [29] J. Heintze, Z. Physik p. 560 (1957).
- [30] F. G. J.H. Brewer, K.M. Crowe and A. Schenck, *Muon Physics*, vol. III, Academic, New York (1975).
- ³⁹⁴ [31] D. Stoker *et al.*, *Search for Right-handed Currents Using Muon Spin Rotation*, Phys. Rev. Lett. **54**, 1887 (1985), doi:10.1103/PhysRevLett.54.1887.
- [32] A. Jodidio et al., Search for Right-Handed Currents in Muon Decay, Phys. Rev. D 34, 1967
 (1986), doi:10.1103/PhysRevD.34.1967, [Erratum: Phys.Rev.D 37, 237 (1988)].
- 398 [33] W. Fetscher, Muon decay: Measurement of the energy spectrum of the electron-neutrino 399 as a novel precision test for the Standard Model, Phys. Rev. Lett. **69**, 2758 (1992), 400 doi:10.1103/PhysRevLett.69.2758, [Erratum: Phys.Rev.Lett. 71, 2511 (1993)].
- 401 [34] W. Fetscher, Leptonic tau decays: How to determine the Lorentz structure of the charged leptonic weak interaction by experiment, Phys. Rev. D **42**, 1544 (1990), doi:10.1103/PhysRevD.42.1544.
- 404 [35] R. Abela, G. Backenstoss, W. Kunold, L. Simons and R. Metzner, *Measurements of the*405 polarization of the 2P and 1S states in muonic atoms and the helicity of the muon in pion
 406 decay, Nucl. Phys. A **395**, 413 (1983), doi:10.1016/0375-9474(83)90051-9.
- L. Roesch, V. Telegdi, P. Truttmann, A. Zehnder, L. Grenacs and L. Palffy, Measurement of the average and longitudinal recoil polarizations in the reaction C-12 (mu-, neutrino) B-12 (G.S.): pseudoscalar coupling and neutrino helicity, Helv. Phys. Acta 55, 74 (1982).
- [37] J. Carr et al., Search for Right-Handed Currents in Muon Decay, Phys. Rev. Lett. **51**, 627 (1983), doi:10.1103/PhysRevLett.51.627, [Erratum: Phys.Rev.Lett. 51, 1222 (1983)].
- [38] W. Fetscher, Helicity of the muon-neutrino in pi+decay: a comment on the measurement of P(MU) XI DELTA / RHO in muon decay, Phys. Lett. B **140**, 117 (1984), doi:10.1016/0370-2693(84)91059-1.