# remoTES: A new design for the cryogenic NaI detectors of the COSINUS experiment

L. Einfalt <sup>1,2\*</sup>, G. Angloher<sup>3</sup>, M.R. Bharadwaj<sup>3</sup>, I. Dafinei<sup>4</sup>, N. Di Marco<sup>5,6</sup>, F. Ferroni<sup>4,5</sup>, S. 3 Fichtinger<sup>1</sup>, A. Filipponi<sup>6,7</sup>, T. Frank<sup>3</sup>, M. Friedl<sup>1</sup>, A. Fuss<sup>1,2</sup>, Z. Ge<sup>8</sup>, M. Heikinheimo<sup>9</sup>, K. Huitu<sup>9</sup>, M. Kellermann<sup>3</sup>, R. Maji <sup>1,2</sup>, M. Mancuso<sup>3</sup>, L. Pagnanini<sup>5,6</sup>, F. Petricca<sup>3</sup>, S. Pirro<sup>6</sup>, F. 5 Pröbst<sup>3</sup>, G. Profeta<sup>6,7</sup>, A. Puiu<sup>5,6</sup>, F. Reindl<sup>1,2</sup>, K. Schäffner<sup>3</sup>, J. Schieck<sup>1,2</sup>, D. 6 Schmiedmayer<sup>1,2</sup>, C. Schwertner<sup>1,2</sup>, M. Stahlberg<sup>3</sup>, A. Stendahl<sup>9</sup>, M. Stukel<sup>5</sup>, F. Wagner<sup>1</sup>, S. Yue<sup>8</sup>, V. Zema<sup>3</sup>, Y. Zhu<sup>8</sup> 8 1 Institut für Hochenergiephysik der Österreichischen Akademie der Wissenschaften, 1050 9 Wien - Austria 10 2 Atominstitut, Technische Universität Wien, 1020 Wien - Austria 11 3 Max-Planck-Institut für Physik, 80805 München - Germany 12 4 INFN - Sezione di Roma, 00185 Roma - Italy 13 5 Gran Sasso Science Institute, 67100 L'Aquila - Italy 14 6 INFN - Laboratori Nazionali del Gran Sasso, 67010 Assergi - Italy 7 Dipartimento di Scienze Fisiche e Chimiche, Università degli Studi dell'Aquila, 67100 16 L'Aquila - Italy 17 8 SICCAS - Shanghai Institute of Ceramics, Shanghai - P.R.China 200050 18 9 Helsinki Institute of Physics, 00560 Helsinki - Finland 19

October 3, 2022

\* Corresponding author, leonie.einfalt@oeaw.ac.at

22

23

20

21

1

2



14th International Conference on Identification of Dark Matter Vienna, Austria, 18-22 July 2022 doi:10.21468/SciPostPhysProc.?

## Abstract

The increasing statistical significance of the DAMA/LIBRA annual modulation signal is a cause for tension in the field of dark matter direct detection. The COSINUS experiment aims at a model-independent cross check of the DAMA/LIBRA signal claim, using NaI crystals operated as cryogenic scintillating calorimeters at mili-Kelvin temperatures. Such a setup enables measurement of phonon and scintillation light signals via Transition Edge Sensors (TESs) and allows particle discrimination on an event-by-event basis. The non-standard properties of NaI cause an obstacle when attaching a TES directly onto the surface of the crystal. This can be overcome with the "remoTES" design, where the TES is attached to an external wafer crystal. We present the results from a first successful operation of NaI and other crystals as cryogenic calorimeters with the remoTES design.

## 35 1 Introduction

Astronomical and cosmological observations imply that 26 % of the universe's mass content is composed of non-luminous and non-baryonic dark matter (DM) [1]. The nature of DM is still unknown and yields one of the major open questions in modern physics. Various new fundamental particles and extensions to the Standard Model have been proposed as DM candidates [2,3], among those, weakly interacting massive particles (WIMPs) are favored by the DM direct detection community [4].

Despite immense experimental effort, no convincing DM signal has been observed until today and the DM hypothesis has been ruled out for most excess signals seen by experiments such as XENON [5] or CRESST [6]. However, there is one long-standing signal claim remaining, namely by the DAMA/LIBRA experiment [7,8]. DAMA's claim is based on the hypothesis, that, due to Earth's motion within the Milky Way, the DM rate should be subject to an annual modulation. In the last 25 years DAMA/LIBRA has continuously observed such a modulation with period and phase in-line with the DM hypothesis. By today, the statistical significance of the signal has reached over  $13\sigma$  in the 1-6 keVee energy range. However, the region of the parameter space corresponding to the DAMA signal under the standard scenario assumptions has been ruled out by the null results of various other experiments [9]. In order to perform a model-independent investigation of the DAMA/LIBRA signal, it is mandatory to utilize the same target material, sodium iodide (NaI) [9, 10]. Alongside other planned and active experiments - such as SABRE [11], COSINE [12] and ANAIS [13] - the COSINUS (Cryogenic Observatory for SIgnatures seen in Next-generation Underground Searches) experiment aims at such a model-independent test of the DAMA/LIBRA signal claim [14].

In contrast to its competitors, COSINUS will operate NaI crystals as cryogenic scintillating calorimeters, cooled down to milli-Kelvin temperatures and read out by Transition Edge Sensors (TESs). With this detector setup, each particle interaction in the detector material leads to both a phonon/heat and a light signal. While the particle-independent phonon signal gives a measure of the total deposited energy in the crystal, the scintillation signal is subject to light-quenching and allows for particle discrimination. The COSINUS setup thus enables separation of nuclear recoils (possible DM signal) from the electron/gamma-background ( $e/\gamma$ ) on an event-by-event basis.

To absorb and measure the scintillation light, the NaI crystals will be placed in a beaker-shaped silicon-detector equipped with a tungsten TES (W-TES) thermometer as developed and refined by the CRESST collaboration [15]. For measurement of the heat signal, direct fabrication of the TES thermometer onto the absorber crystal would ensure excellent transmission of the non-thermal phonons to the W-film. Unfortunately, this production procedure is not possible for NaI as the crystals are soft, hygroscopic and have a low melting point. The COSI-NUS collaboration thus developed the so called *remoTES*, where the TES is instead placed on a remote wafer crystal which is connected to the absorber. This detector design is described in detail in section 2. Several R&D measurements have been performed with *remoTES* detectors and different absorber materials, the results of which are summarized in section 3. Finally, in section 4 we conclude and give an outlook on future work planned regarding setup and detector design of COSINUS.

## 77 2 remoTES detector design

The idea behind the *remoTES* detector was first proposed by M. Pyle et al. [16] as a simple and reproducible alternative to the direct fabrication of TESs onto absorber crystals. The COSINUS implementation of the *remoTES* detector is schematically depicted in Figure 1, showing both

the absorber and wafer crystal [17]. The fabrication intensive W-TES is attached to the wafer-like separate crystal and connected to the heat bath via a gold thermal link. The absorber crystal itself is connected to the TES via a system of gold pads and gold bonding wire(s). Any signal created by thermal and athermal phonons in the absorber crystal is then transmitted to the TES via electron-phonon coupling in the gold pad. Although the heat capacity of the gold pad and wire bond is diminishing the overall created signal, the factor ten higher electron-phonon coupling in gold compared to tungsten [16,18] is expected to compensate for this loss. Moreover, the *remoTES* design avoids signal loss due to acoustic mismatch between different materials, as would occur in the so-called *composite design* which has been previously suggested and probed by the COSINUS collaboration [19].

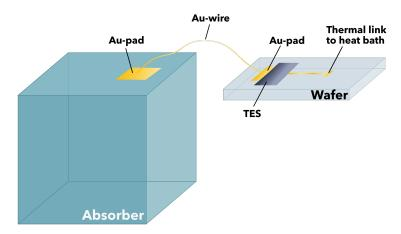


Figure 1: Schematics of a *remoTES* phonon detector. The TES is directly fabricated onto the wafer crystal (light blue, right), which is connected via a combination of gold pads and gold bonding wire to the absorber crystal (darker blue, left).

While the application of the W-TES to the wafer crystal ( $Al_2O_3$  in all prototypes) is a standardised procedure, the specifics of the remaining remoTES design vary between different prototypes. In this work we present the construction details and results of three different prototypes, featuring silicon (Si, 2.33g), tellurium dioxide ( $\alpha$ - TeO<sub>2</sub>, 2.27g) and sodium iodide (NaI, 3.67g) absorber crystals. The process of attaching the gold pad to the absorber crystal can be adapted to the physical and chemical properties of the crystal. The same is true for the method of attaching the gold wire to the pad on the absorber, as standard wedge- or ball-bonding may not be possible for soft and fragile absorber crystals. The details of the remoTES design for each of the three prototype absorbers are summarised in Table 1.

## 3 Results from prototype measurements

The two measurements with Si and TeO<sub>2</sub> absorber crystals were performed at an above-ground wet dilution refrigerator of the CRESST group at the Max-Planck Institute for Physics in Munich. The most recent measurement of a NaI *remoTES*, reported here, was instead performed at the CRESST test cryostat located at the INFN Gran Sasso Underground Laboratory (LNGS). Specifics of the setup and the analysis chain for the above ground runs can be found in [17]. For the NaI underground run, where the *remoTES* was operated in a module together with a beaker-shaped Si light detector, the analysis chain is comparable. In all runs at least two types of particle pulse event classes could be observed, one for hits in the absorber crystal and one for hits in the wafer crystal. More detail on these event classes and the discrimination process can be found again in Ref. [17].

Absorber	Au-pad properties	Au-wire properties	Baseline
Si 20x10x5 mm <sup>3</sup>	<ul><li> 3mm diameter</li><li> 200 nm thickness</li><li> Magnetron-sputtering</li></ul>	<ul> <li>glued to absorber Au-pad with silver- loaded epoxy</li> <li>17 μm thick wire</li> </ul>	resolution (eV) $87.8 \pm 5.6 \text{ eV}$
${\rm TeO_2} \\ 20{\rm x}10{\rm x}2{\rm mm}^3$	<ul> <li>400 nm thick foil</li> <li>glued onto absorber with two-component epoxy resin</li> </ul>	<ul> <li>wedge bonded to absorber Au-pad</li> <li>17 μm thick wire</li> </ul>	193.5 ± 3.1 eV
NaI 10x10x10 mm <sup>3</sup>	<ul> <li>1 μm thick foil</li> <li>glued onto absorber with two-component epoxy resin</li> </ul>	<ul> <li>wedge bonded to absorber Au-pad</li> <li>17 μm thick wire</li> </ul>	373 ± 16.3 eV

Table 1: Specifics and baseline resolutions of the three prototype *remoTES* detectors used in the presented measurements.

In all runs <sup>57</sup>Co and <sup>55</sup>Fe sources were used for the energy calibration. The X-rays of 5.89 keV ( $K_{\alpha}$ ) and 6.49 keV ( $K_{\beta}$ )) produced by the <sup>55</sup>Fe-source can be seen in the spectra for the Si and TeO<sub>2</sub> measurements shown in Figure 2. For a measurement with the NaI absorber, which included a neutron source (AmBe), we show the combined result of light and *remoTES* phonon signal in a so called light yield plot. The 2D histogram in Figure 3 shows the total recoil energy as measured by the *remoTES* on the x-axis and the light yield  $LY = \frac{\text{light signal}}{\text{phonon signal}}$  on the y-axis. In this presentation of the data, light quenching takes full effect and one can discriminate the  $e/\gamma$  events, at a light yield of one, from the quenched nuclear recoil events. The events visible between the two bands at energies higher than 50 keV can be attributed to inelastic recoils off iodine nuclei, whereas the dense population of events around 6 keV are X-rays produced by the <sup>55</sup>Fe source.

For all measurements the baseline resolution is determined following the well-established procedure described in [17] and can be found in Table 1. The threshold of the detectors can be estimated as five times the baseline resolution.

## 4 Conclusion and outlook

111

112

114

118

119

121

125

Through various prototype measurements we have shown, that the *remoTES* detector design gives an easy-to-fabricate alternative to the direct deposition of TESs onto absorber materials. The successful operation of a *remoTES* with a NaI absorber crystal, enabling particle discrimination, was an important milestone for the COSINUS experiment. With an achieved baseline resolution of under 400 eV, corresponding to a true recoil energy threshold of <2 keV, the detector prototypes are closing in onto the final design goal of a 1 keV threshold. While work is ongoing within the collaboration to refine the design of the detector modules (*remoTES* plus Si beaker light detector), the construction of the experimental setup is currently taking place in Hall B of LNGS. The first phase of data taking with the COSINUS experiment is planned to start in autumn 2023, and the first DM results are expected by the end of 2024.

REFERENCES REFERENCES

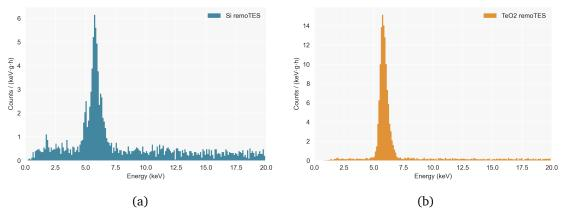


Figure 2: Energy spectra of two *remoTES* detectors exposed to a  $^{55}$ Fe source: (a) Si and (b) TeO2 absorber.

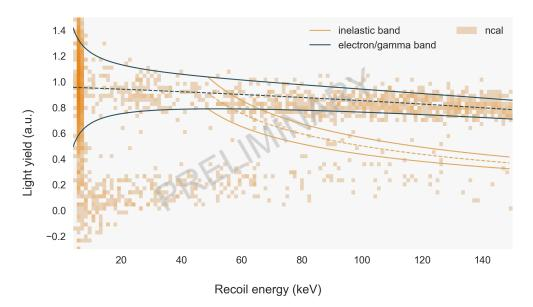


Figure 3: 2D histogram of phonon signal versus light yield for a NaI *remoTES* measurement with a neutron source (AmBe). The  $e/\gamma$  at a light yield of one is clearly separated from the nuclear recoil events at lower light yields.

## 136 References

- 137 [1] N. Aghanim, Y. Akrami, M. Ashdown, J. Aumont, C. Baccigalupi, M. Ballardini, A. J. Banday, R. B. Barreiro, N. Bartolo, S. Basak, R. Battye, K. Benabed *et al.*, *Planck 2018 results*, Astronomy & Astrophysics **641**, A6 (2020), doi:10.1051/0004-6361/201833910.
- [2] M. Cirelli, N. Fornengo and A. Strumia, *Minimal dark matter*, Nuclear Physics B **753**(1-2) (2006), doi:10.1016/j.nuclphysb.2006.07.012.
- [3] G. Arcadi, M. Dutra, P. Ghosh, M. Lindner, Y. Mambrini, M. Pierre, S. Profumo and F. S. Queiroz, *The waning of the WIMP? a review of models, searches, and constraints*, The European Physical Journal C **78**(3) (2018), doi:10.1140/epjc/s10052-018-5662-y.
- [4] B. W. Lee and S. Weinberg, *Cosmological lower bound on heavy-neutrino masses*, Phys. Rev. Lett. **39**, 165 (1977), doi:10.1103/PhysRevLett.39.165.

REFERENCES REFERENCES

[5] E. Aprile, K. Abe, F. Agostini, S. A. Maouloud, L. Althueser, B. Andrieu, E. Angelino, J. R. Angevaare, V. C. Antochi, D. A. Martin, F. Arneodo, L. Baudis *et al.*, *Search for new physics in electronic recoil data from XENONnT*, doi:10.48550/ARXIV.2207.11330 (2022).

- [6] G. Angloher, S. Banik, G. Benato, A. Bento, A. Bertolini, R. Breier, C. Bucci, L. Canonica,
   A. D'Addabbo, S. Di Lorenzo, L. Einfalt, A. Erb et al., Latest observations on the low energy
   excess in CRESST-III, doi:10.48550/ARXIV.2207.09375 (2022).
- [7] R. Bernabei, P. Belli, F. Cappella, V. Caracciolo, S. Castellano, R. Cerulli, C. J. Dai, A. d'Angelo, S. d'Angelo, A. D. Marco, H. L. He, A. Incicchitti *et al.*, *Final model independent result of DAMA/LIBRA-phase1*, The European Physical Journal C **73**(12) (2013), doi:10.1140/epjc/s10052-013-2648-7.
- [8] R. Bernabei, , P. Belli, A. Bussolotti, F. Cappella, V. Caracciolo, R. Cerulli, C. Dai, A. d'Angelo, A. D. Marco, H. He, A. Incicchitti *et al.*, *First model independent results from DAMA/LIBRA-phase2*, Nuclear Physics and Atomic Energy **19**(4), 307 (2018), doi:10.15407/jnpae2018.04.307.
- [9] J. Billard, M. Boulay, S. Cebrián, L. Covi, G. Fiorillo, A. Green, J. Kopp, B. Majorovits, K. Palladino, F. Petricca, L. R. (chair) and M. Schumann, *Direct detection of dark matter APPEC committee report*, Reports on Progress in Physics **85**(5), 056201 (2022), doi:10.1088/1361-6633/ac5754.
- [10] F. Kahlhoefer, F. Reindl, K. Schäffner, K. Schmidt-Hoberg and S. Wild, Model-independent
   comparison of annual modulation and total rate with direct detection experiments, Journal of Cosmology and Astroparticle Physics 2018(05), 074 (2018), doi:10.1088/1475-7516/2018/05/074.
- [11] M. Antonello, E. Barberio, T. Baroncelli, J. Benziger, L. J. Bignell, I. Bolognino,
   F. Calaprice, S. Copello, D. D'Angelo, G. D'Imperio, I. Dafinei, G. D. Carlo *et al.*, *The SABRE project and the SABRE proof-of-principle*, The European Physical Journal C 79(4)
   (2019), doi:10.1140/epjc/s10052-019-6860-y.
- [12] G. Adhikari, E. B. de Souza, N. Carlin, J. J. Choi, S. Choi, M. Djamal, A. C. Ezeribe, L. E. França, C. H. Ha, I. S. Hahn, E. Jeon, J. H. Jo et al., Strong constraints from cosine-100 on the dama dark matter results using the same sodium iodide target, Science Advances 7(46), eabk2699 (2021), doi:10.1126/sciadv.abk2699, https://www.science.org/doi/pdf/10.1126/sciadv.abk2699.
- [13] J. Amaré, S. Cebrián, D. Cintas, I. Coarasa, E. García, M. Martínez, M. A. Oliván, Y. Ortigoza, A. O. de Solórzano, J. Puimedón, A. Salinas, M. L. Sarsa et al., Annual modulation results from three-year exposure of anais-112, Phys. Rev. D 103, 102005 (2021), doi:10.1103/PhysRevD.103.102005.
- [14] G. Angloher, P. Carniti, L. Cassina, L. Gironi, C. Gotti, A. Gütlein, D. Hauff, M. Maino, S. S.
   Nagorny, L. Pagnanini, G. Pessina, F. Petricca et al., The COSINUS project: perspectives of
   a Nal scintillating calorimeter for dark matter search, The European Physical Journal C
   76(8) (2016), doi:10.1140/epjc/s10052-016-4278-3.
- [15] A. H. Abdelhameed, G. Angloher, P. Bauer, A. Bento, E. Bertoldo, C. Bucci, L. Canonica, A. D'Addabbo, X. Defay, S. Di Lorenzo, A. Erb, F. v. Feilitzsch et al., First results from the CRESST-III low-mass dark matter program, Phys. Rev. D 100, 102002 (2019), doi:10.1103/PhysRevD.100.102002.

REFERENCES REFERENCES

[16] M. Pyle, E. Figueroa-Feliciano and B. Sadoulet, *Optimized designs for very low temperature* massive calorimeters, doi:10.48550/ARXIV.1503.01200 (2015).

- [17] COSINUS Collaboration, G. Angloher, M. R. Bharadwaj, I. Dafinei, N. Di Marco, L. Einfalt, F. Ferroni, S. Fichtinger, A. Filipponi, T. Frank, M. Friedl, A. Fuss et al., First measurements of remotes cryogenic calorimeters: easy-to-fabricate particle detectors for a wide choice of target materials, doi:10.48550/ARXIV.2111.00349 (2021).
- [18] W. A. Little, *The transport of heat between dissimilar solids at low temperatures*, Canadian Journal of Physics **37**(3), 334 (1959), doi:10.1139/p59-037.
- [19] K. Schäffner, G. Angloher, P. Carniti, L. Cassina, L. Gironi, C. Gotti, A. Gütlein, M. Mancuso, N. D. Marco, L. Pagnanini, G. Pessina, F. Petricca et al., A NaI-based cryogenic scintillating calorimeter: Results from a COSINUS prototype detector, Journal of Low Temperature Physics 193(5-6), 1174 (2018), doi:10.1007/s10909-018-1967-3.